

Early Childhood Education

Program Info Session



2024-2025Katy E. Hisrich, Ph.D.

SESSION AGENDA



- ECE Teachers
- Governors State University
 - About
 - Highlights
 - Student organizations
 - Resources and support
- Admissions
- Admission criteria
- Application process
- Financial Support
 - FAFSA
 - Scholarships
 - Student employment
- Advising
- Advisor expectations
- Student expectations
- Study plans

- Early Childhood Education Program
 - About
 - Faculty
 - Coursework
 - Field Experiences
- Program Pathways
 - Bachelor's: Option 1, Initial licensure
 - Bachelor's: Option 2, nonlicensure/Director Credential
 - Bachelor's: Option 3, initial licensure (teacher workforce)
 - Master's: initial licensure
 - Post-BAC: EC Endorsement
 - Post-BAC: EC SPED Approval
- **Licensure and Credentials**
 - Gateways credentials
 - Licensure and process
 - Subsequent endorsements
- Candidate Expectations
 - Dispositions
 - Student progress
 - Workload

THE NEED FOR EARLY CHILDHOOD TEACHERS




- Over 2.1 million early childhood teachers
- ECE has one of the highest percentages of unfilled positions
- 85% of school districts identify shortage
- Formative years are the most critical in learning
- Qualified teachers understand
 - 1. how children learn
 - 2. what to teach
 - 3. how to teach
 - 4. how to interact with young children
- Children are more successful with high quality facilities and highly qualified teachers



BECOME AN ECE TEACHER AT GSU!





Top reasons to major in Early Childhood Education

Governors State University



General Overview



Mission

Governors State University is committed to offering an exceptional and accessible education that prepares students with the knowledge, skills and confidence to succeed in a global society.

Vision

GSU will create an intellectually stimulating public square, serve as an economic catalyst for the region, and lead as a model of academic excellence, innovation, diversity and responsible citizenship.

- 4 colleges
 - College of Education and Human Development
 - College of Business
 - College of Arts and Sciences
 - College of Health and Human Services
- 86 degrees
 - 35 graduate degrees
 - 26 undergraduate degrees
 - 24 certificates
 - 4 doctorate degrees



Highlights:

- GSU ranks as the <u>safest public university campus in</u> Illinois
- Nathan Manilow Sculpture Park <u>voted #1 sculpture park</u> <u>in the Nation</u>
- Highly diverse faculty and staff
- Accredited by the Higher Learning Commission
- Buildings are all connected (no walking outside)
- Parking is easy (close and spots are open)
- Newly renovated <u>student union and cafeteria</u>

Campus Tour:

 schedule one in person or watch the virtual tour: https://www.govst.edu/tour/









Click here for a quick message from Sara



- More than 79 <u>Student Clubs</u> and <u>Honor</u> <u>Societies</u>
 - socials
 - cultural activities
 - civic engagement
 - o community service
 - Career and professional development
- Service Programs and Opportunities
- Leadership Opportunities
- Center for Performing Arts
- Athletics
- Study Abroad
 - Rome, Ghana, Panama, China



Professional Organizations in Education

- Student Education Association
 - https://seaatgsu.wordpress.com/
- Kappa Delta Pi International Honor Society in Education
 - https://seaatgsu.wordpress.com/
 - https://www.kdp.org/



- Resources and Support
 - Student Services
 - Academic Resource Center
 - Computer/IT
 - Writing Center
 - Library
 - o Bookstore
 - Career Services
 - Counseling and Wellness Center
 - Athletic Facilities: gym, fitness room, racquetball court, swimming pool, and game lounge
 - CJY: Peer Mentors

Jaguar Success Guide





Admissions

-Application-Admissions Criteria-Financial Support

ADMISSIONS AND APPLICATION PROCESS: FRESHMAN STUDENTS



The freshman experience at GSU is like no other. Read about our unique and rewarding Freshman program!

Application

- Read about <u>applications for freshmen</u>
- Begin the process by creating an <u>account</u>.
- Submit your application, fee, and official transcripts.
- Submit any optional supplemental materials (AP scores, test scores, etc.).

To schedule a virtual pre-admission, please visit: https://apply.govst.edu/portal/virtualappointments

Admission Requirements

- Official high school transcript or GED
- Must have a minimum of 2.5 unweighted high school GPA on a 4.0 scale
- Earned fewer than 24 semester hours of college credit to start GSU as a freshman
- Submission of official ACT or SAT scores is optional
 - Test scores will only be considered if they are helpful to the student.

Information on university admission policies can be found by visiting https://www.govst.edu/policies

Contact

Freshman admissions: https://www.govst.edu/freshman/

Apply!
Click this link to apply

ADMISSIONS AND APPLICATION PROCESS: TRANSFER STUDENTS



Your education experience is the cornerstone of Governors State University's heritage; in fact, transfer students make up the largest portion of our student body. As a transfer student, you bring a unique voice and experience to GSU.

Application

- Begin the process by creating an <u>online account</u>.
- Submit your application, fee, and official transcripts.
- Submit any optional supplemental materials.

To schedule a virtual pre-admission, please visit: https://apply.govst.edu/portal/virtualappointments

General Admission Requirements

- 24 or more semester credit hours of college coursework
- A 2.5 or higher cumulative GPA (2.3 or higher GPA may be accepted with conditions)
- Official transcripts from all previously attended colleges or universities.

Information on university admission policies can be found by visiting https://www.govst.edu/policies

Need help planning your transfer?

- Review our <u>Transfer Guides</u> to get an idea of how your coursework will transfer to GSU from several local and regional community colleges.
- Create an account in <u>Transferology</u> to get a detailed idea of how your courses will transfer to GSU from a variety of community colleges, private colleges and public colleges and universities.
- Transfer admissions: https://www.govst.edu/transfer/

Apply!

Click this link to apply

ADMISSIONS AND APPLICATION PROCESS: GRADUATE STUDENTS



Application

- Begin the process by creating an <u>Online Account</u>.
- Submit your application, fee, and official transcripts.
- Submit any optional supplemental materials (AP scores)

To schedule a virtual pre-admission, please visit: https://apply.govst.edu/portal/virtualappointments

Apply!
Click this link to apply

General Admission Requirements

- Bachelor's degree
- A 2.75 or higher cumulative GPA (2.5-2.74 GPA may be accepted with conditions)
- official transcripts from all previously attended colleges or universities

Information on university admission policies can be found by visiting https://www.govst.edu/policies

Contact

Graduate admissions: https://www.govst.edu/graduate/

ADMITTED STUDENTS



Information for Admitted Students

Once admitted, there is information for each student:

- Freshman students
 - Overview: https://www.govst.edu/admitted-freshman/
 - Orientation: https://www.govst.edu/FreshmanOrientation/
 - Freshman experience program: http://www.govst.edu/freshman-experience/
- Transfer students
 - Overview: https://www.govst.edu/admitted-transfer/
 - Orientation: https://www.govst.edu/TransferOrientation/
- Graduate students
 - Overview: https://www.govst.edu/admitted-graduate/
 - Orientation: https://www.govst.edu/GraduateOrientation/

Congratulations on choosing Governors State University as the destination to complete your Bachelors Degree! Transfer Orientation will be your first step to familiarizing yourself to campus and connecting to the university community.

Please note: Orientation is mandatory for all transfer students. To access the orientation website, go to the myGSU portal and click the "ORIENTATION" button. You should still plan to meet with your advisor!

If you have any questions, please contact New Student Programs at nsp@govst.edu or 708.235.6819.

Transfer Orientation

During virtual Transfer Orientation, students will learn about the various resources and services GSU offers. Students will discover various opportunities provided at GSU including involvement in student organizations, career compass, support services, and much more.

Virtual Orientation Provides Information On:

- · Welcome from Leadership
- · Campus Tours
- Technology
- Academic Advising
- Academic Support Programs
- Student Support Programs
- Financial Support
- Community Standards
- Student Life
- Student Success
- Advisor Contact Information

Orientation sessions are online and self-paced. It is available in your myGSU portal. You will learn about campus resources and support, help with navigating the offices at GSU and debunk student finances.

Note: orientation is mandatory for all admitted students.

Attend Welcome Week

ADMITTED STUDENTS



What To Do After Being Admitted

- ✓ Set up online accounts
 - Access the MyGSU portal and email account
- ✓ Review financial aid and scholarship opportunities
 - Complete the FAFSA
 - Visit https://www.govst.edu/financial-aid/ and https://www.govst.edu/scholarships/
- ✓ Attend new student orientation and program orientations
 - Complete online, self-paced orientation sessions for admitted students
 - Freshman Year Experience (FYE)
 - Attend welcome week
- ✓ Make an appointment with your advisor
 - Schedule an appointment immediately to discuss your study plan
 - Read about advisor and student expectations https://www.govst.edu/advising/
- ✓ Register for classes (talk to advisor)
 - https://www.govst.edu/registrar/
- ✓ Find and connect with resources
 - Take a campus tour
 - Academic resources
 - Counseling and wellness resources



Set up Your Online Accounts



Complete New Student Orientation



Do the FAFSA



Find Your Admission Status



Submit Your Immunization Records



Apply for AIM HIGH

Financial Support

-financial aid

-scholarships

-student employment



Each student needs to complete the FAFSA: http://www3.govst.edu/dothefafsa/index.htm

FAFSA

- The <u>FAFSA</u> to be filled out for each academic year that you're interested in receiving federal/state/institutional aid. It should be completed online at: www.studentaid.gov
 - Students
 - Undergraduate degree seeking students may be eligible for grants and/or federal loans
 - Graduate degree seeking students may be eligible for federal loans
 - Academic year and term
 - FAFSA needs to be completed once for each academic year, including summer. Example: AY23-24 includes fall 2023, spring 2024, and summer 2024.
 - For summer terms, the GSU summer financial aid form needs to be completed in addition to the FAFSA
- TEACH Grant
 - Both undergraduate and graduate students in education fields may be eligible for the TEACH Grant
 - Learn more about the TEACH Grant at: https://studentaid.gov/understand-aid/types/grants/teach



#DoTheFAFSA
Access all information
pertaining to FAFSA
application.



Scholarships

- Scholarship Universe: https://www.govst.edu/scholarships/
 - Once you are admitted to GSU, you can start taking advantage of <u>Scholarship Universe</u> a streamlined search engine, customized to each individual student, to help you apply for approximately 100 different GSU-specific scholarship opportunities, and over 10,000 professionally vetted outside scholarship opportunities.
 - With Scholarship Universe, Students will be able to:
 - Answer questions and match to scholarship opportunities they are eligible for
 - Easily apply online to multiple scholarship opportunities through a personalized portal
 - See scholarship metrics to determine their chances and effort required to apply
 - Be alerted whenever they are matched to new scholarship opportunities
 - Receive automated reminders about outstanding tasks and next steps
- Types of Scholarships
 - There are a variety of categories of scholarships; many are specific to the education field. Search <u>Educator Scholarships</u>.
 - Top Early Childhood/Education scholarships:
 - Alpha Kappa Alpha Education Advancement Fund
 - Applegate/Jackson/Parks Future Teacher Scholarship
 - Chicago Early Childhood Scholarship
 - Gateways Scholarships
 - Horatio Alger Scholarship Program
 - Outlaw Student's Teacher Scholarship Program





Student Employment

- Apply for student jobs and the federal work-study program
 - Federal Work-Study is a program for undergraduate, graduate and doctoral students with financial need. It is a way to gain good work experience along with financial support for your education.
 - In the Federal Work-Study program it is your responsibility to find a job on campus. Students are placed in jobs on first come, first hired basis. Your FWS salary will be at least minimum wage, but may be higher depending on the position and the skills required. More information about the Federal Work-Study program can be found on the Federal Student Aid website.



- Website: https://www.govst.edu/work-study/
- For more information on the application process, please contact Career Services at 708.235.3974 or send an email to career@govst.edu.



Tuition

- Undergraduate: \$328.00/credit hour, plus fees
- Graduate: \$368.00/credit hour, plus fees
- Tuition Estimator

GSU WAS RANKED BY UNIVERSITY HQ AS HAVING ONE OF THE BEST MOST AFFORDABLE EARLY CHILDHOOD EDUCATION PROGRAMS

Office of Financial Aid:

- Email faid@govst.edu
- Phone 708.534.4480
- Website: www.govst.edu/financialaid/



CONTACTS



Admissions:

- Application: https://apply.govst.edu/apply/
- Transfer admissions: https://www.govst.edu/transfer/
- Questions:
 - Email: <u>Admissions@govst.edu</u>
 - To schedule a virtual pre-admission, please visit: https://apply.govst.edu/portal/virtualappointments

Financial Aid:

- Website: <u>www.govst.edu/financialaid/</u>
- Scholarships: https://www.govst.edu/scholarships/
- Questions:
 - Email: faid@govst.edu

Advising

Information about Advising in the Early Childhood Education Program



Professional academic advisors are provided to serve the needs of all the candidates.

Your program's academic advisor is the <u>ideal first contact</u> for:

- Individuals considering transfer into this degree program.
- Newly admitted candidates who need to develop a plan of study, including evaluation of transfer credits.
- Continuing candidates who have questions or comments on program policies, procedures, and requirements individuals considering transfer into this degree program.

Information and guidelines about advising can be found at <u>Academic</u> Advising at GSU: https://www.govst.edu/advising/

From admission to graduation, your academic advisor is your partner towards success.





Student Expectations:

Once you are admitted, make sure you reach out to your advisor for guidance throughout your program.

As a student, you are expected to carry out the following responsibilities to ensure you receive the adequate advising services you need for success:

- Keep track of all of your advising materials
- Come to advising appointments prepared with questions
- Fully understand your degree requirements and how to access university and program policies and procedures
- Be fully aware of all deadlines. Check the University Academic Calendar regularly
- Accept responsibility for your actions, decisions, and academic performance
- Check your GSU email regularly



Students are responsible for talking to their advisor regularly and keeping up with their study plan.



Advisor Expectations

Your advisor is here to answer any questions you have and help you navigate the requirements needed for the program.

Your advisor will:

- Review your application and transcripts, as well as help you with transferring credits
- Communicate the programs curriculum, requirements, policies and procedures
- Determine your study plan based on course offerings and program schedule, including personal schedules
- Provide you with an outline of your program and courses
- Help you with registering for classes
- Encourage and support you in fulfilling your academic goals







Example of a Study Plan

Endorsements (ESL Endorsement & SPED Approval)

To add an additional content area to your license, you must first complete the Initial License process. Once you have received an Initial Practitioner's License, you may add additional content areas at the early childhood level or complete a full-program at a different grade level by successfully completing required courses and content exams associated with that content. Bilingual Endorsement is optional (test required).

Candidate Name:		
GSU ID#	IEIN	

Results	Date Successfully Completed
	Results

Candidate Signature:	
Date:	
Advisor Signature:	
Date:	

Early Childhood Education - Bachelor's Program Study Plan

GSU ID				Option 1, licensure
			-	DT DIW DC
		Grade	Sem/Yr	Notes
				1
				<u> </u>
				<u> </u>
				<u> </u>
•				
	_			
				J
				J
*Non-Western or Third World Culture (only if Art does not count)				
NBOWEGON I ERICO				<u> </u>
	HON			
	1 2 7			FE Hours: 10
				FE HOUES. 10
2 444				FE Hours: 15
				PE Houis. 15
introduction to Educational Technology				J
Davidonmentally Appropriate Breatiess in ECE	1 4			
	_			FE Hours: 15
				TETROUS. 17
	3			1
	1			FE Hours
	3			11.10013
				FE Hours
				FE Hours
				TE HOUS
				FE Hours
	=			FE Hours
- Control of the Cont				
SL _ 18 hours		السسا		
	1 1			FE Hours: 20
				FE Hours: 10
*				FE Hours: 20
				FE Hours: 20
				FE Hours: 10
	_			FE Hours: 20
Reading Strategies in the Britingual and ESL Classfoom				FL Hours. 20
I .	10			
	Reneral Education Writing Studies I Writing Studies II Public Discourse Mathematical Structures and Concepts II Chemistry, Physics Astronomy, Geography, Geology Biology Astronomy, Biology, Chemistry or Physics American National Government Principles of Psychology History of the US to 1865 or Since 1865 World Regional Geography Children Literature Contemporary Health Issues Interdisciplinary Humanities Art, Music, Film, or Theatre *Non-Western or Third World Culture (only if Art does not count	Name Credit Hry	Name	Name

REGISTERING FOR CLASSES




Academic Catalog

Registering for Classes

Follow the Registration Instructions document provided by your advisor.

- 1. Go to your myGSU Portal homepage at http://mygsu.govst.edu. Log into the portal using your GSU username and password.
- 2. Click on Students. Then click on Registration.
- 3. Register for sections. Choose Search and Register for Sections.
- 4. Choose the term and subject. Click submit.
- 5. Choose the section you want by clicking on the box. Click submit.
- 6. To finalize registration, choose one of the options:
 - a. Choose an action that will be applied to all items.
 - b. Choose an action for each section individually.
- 7. If you have no error messages, you will get your registration results.





Resources

- Overview of Advising: <u>Academic Advising</u>
- Catalog of Classes and Programs: <u>Academic Catalog</u>
- Registering for Classes: MyGSU Portal
- Undergraduate Academic Advising Center

Room: C3385

Phone: 708-534-8043

E-mail: <u>advising@govst.edu</u>

Undergraduate Program Advisor



Eileen Lally elally@govst.edu 708-534-4399

Office Location: C Building 3388

Graduate Program Advisor



Carla Johnson cjohnson@govst.edu

Office Location: G Building 378

Early Childhood Education Program

General Information

EARLY CHILDHOOD EDUCATION PROGRAM



"The Early Childhood Education Program at GSU integrates real-world, practical field experiences for our candidates leading up to a full-time student teaching residency. These placements are in diverse settings across the region, giving our candidates a rich foundation as they enter the field of education. The program also offers courses with facilitation from professional, experienced instructors. The instructors have experience as teachers and administrators in early childhood and are up to date on issues and trends."

Dr. Katy Hisrich ECE Program Coordinator

GSU WAS RANKED BY UNIVERSITY HQ AS HAVING ONE OF THE BEST MOST AFFORDABLE EARLY CHILDHOOD EDUCATION PROGRAMS





EARLY CHILDHOOD EDUCATION PROGRAM



- The College of Education prepares its students to be:
 - reflective lifelong learners
 - advocates for diversity and social justice
 - engaged, effective, transformative educators
- The Early Childhood Education program prepares candidates for teaching children from birth through 2nd grade
- The program is guided by the standards set by professional organizations.
 Teacher candidates:
 - demonstrate competency in the field of early childhood education by developing an understanding of these standards
 - apply these standards throughout their coursework and field experiences
- The work of the program is guided by the unit's conceptual framework
 - founded on research-based best practices
 - emphasizes processes of guided inquiry and reflective analysis in order to bring about candidates' conceptual development and growth of their professional selves






EARLY CHILDHOOD EDUCATION PROGRAM



- Our comprehensive program is facilitated by instructors with extensive early childhood classroom experience. The coursework and field experiences allow candidates to engage with surrounding school districts, providing the practical experience to connect theory to practice. All our courses connect and implement culturally responsive teaching, differentiated instruction, and traumasensitive practices, which promote equity and enable our candidates to effectively educate the whole child.
- Reflective practices are essential to our candidates' success as future early childhood educators.
 Consistent teaching and lesson reflection allow teacher candidates to analyze their impact on student learning and achievement, both academically and socially. This personal reflection, along with instructor feedback, helps candidates routinely improve and develop their practice as diverse, learner-ready professional educators.
- The rigor of this program honors candidates' current early childhood work experience and facilitates **improving teacher practice** and deep reflection. Additionally, our coursework requires candidates to integrate **classic and current educational theory, research, and trends** as they relate to personal teaching practices.
- We focus on putting theory into practice. Our program consists of coursework that focuses on theories, research, methods, and evidence-based practices to provide a solid foundation of knowledge. Candidates engage in field experiences to apply this knowledge and practice these skills using performance-based assessment. The coursework is developed for teaching in the 21st century, including remote learning. Different technological platforms including Google Classroom, Smartboard, Zoom, Weebly, SeeSaw, and FlipGrid are integrated across all the courses in the early childhood program.





EARLY CHILDHOOD EDUCATION PROGRAM STUDENT TESTIMONIALS







EARLY CHILDHOOD EDUCATION PROGRAM FACULTY





Katy E. Hisrich, Ph.D. **Associate Professor** Program Coordinator, Early Childhood Education

khisrich@govst.edu G236



Amy Kelly, Ed.D. **Assistant Professor**

akelly5@govst.edu

G209



Evie Plofsky, M.Ed. **University Lecturer**

emylan@govst.edu

FDC111



Candace Smith, Ed.D. **Assistant Professor**

csmith49@govst.edu

G243



Margaret M. D'Astici **University Lecturer**

mdastici@govst.edu

G244



Professor

dsandrick@govst.edu

G216



Kristin Siville, M.Ed. **Adjunct Instructor**

ksiville@govst.edu

FDC

EARLY CHILDHOOD EDUCATION PROGRAM EXTENDED TEAM





Steven K. Sharp, Ph.D.
Assistant Professor
Program Coordinator,
Bicultural and Bilingual
Education
ssharp@govst.edu
G205




Amy Vujaklija, Ph.D.
Director of Education
Preparation



Andrea DalPolo
Coordinator of Clinical
Experiences



adalpolo@govst.edu



Shannon Dermer, Ed.D.Dean, College of Education

Marlon Cummings, Ph.D.
Chair, College of Education

mcummings@govst.edu



Eileen Lally
Undergraduate Advisor

elally@govst.edu

C3388



G259

G211



Carla Johnson Graduate Advisor

cjohnsone@govst.edu

C Building

EARLY CHILDHOOD EDUCATION PROGRAM PATHWAYS



Bachelor's Degree

- 1. Bachelor of Arts in Early Childhood Education Option 1: Initial licensure
- 2. Bachelor of Arts in Early Childhood Education Option 2: Director's Credential/non-licensure
- 3. Bachelor of Arts in Early Childhood Education Option 3: Initial Licensure (Teacher Workforce)

Master's Degree (for candidates with a B.A. and no PEL)

4. Master of Arts in Early Childhood Education - Initial Licensure

Post-BAC Certificates (for current teachers with a PEL)

- 6. Post-BAC Certificate EC Endorsement for PEL
- 7. Post-BAC Certificate EC SPED Approval for PEL



EARLY CHILDHOOD EDUCATION PROGRAM MATRIX



Early Childhood Education Program Matrix - Governors State University

			Bachelor of Arts		Master of Arts	Post-BAC	Certificates
	PROGRAM	BA: Option 1, Licensure	BA: Option 2, Non-Licensure (Director Cred)	BA: Option 3, Licensure, Workforce	MA: initial Licensure	Post-BAC: EC Endorsement	Post-BAC: EC Special Education Approval
CREDIT HOURS							
Credit Hours (total)		121	121	121	39	19	18
CANDIDATE QUA	ALIFICATIONS						
Has a Bachelor's De	egree				X	X	X
Has a PEL (teaching	(license)					X	X
DEGREES & CRE	DENTIALS EARNED				•	•	•
Bachelor's Degree in	n Early Childhood Education	X	X	X			
Master's Degree in l	Early Childhood Education				X		
Initial Licensure, PE	iL .	X		X	X		
ESL Endorsement (1	18 Credit Hours)	X	X	X			
Early Childhood En	dorsement (Birth – Grade 2)	X		X	X	X	
	ecial Education Approval	X		X	X		X
	ls: ECE Level 5/6, ITC Level 3, and/or IDC Level 2	ECE 5, ITC 3	ECE 5, ITC 3, IDC 2	ECE 5, ITC 3	ECE 6, ITC 3	ECE 4	
TYPE OF PROGR							
Licensure (Birth – C		х		X	X		
	ment (Birth – Grade 2)					X	X
DELIVERY	The state of the s						
Traditional		х	X				
Evenings		X	X	X	X	X	X
Hybrid or Online			Α	X	X	X	X
	b-Embedded Field Experiences (for some courses)			X	X	X	Α
PROGRAM REOU				Α	Α	Α	
ILTS Content Exam		х		X	X	X	T
	ith C-Past (or Practicum for non-licensure)	X	X	X	X	Α	
	ATION (49-52 credit hours)				^		
General Education C		х	X	X	T	I	
	EDUCATION (18 – 60 credit hours) *pre-requisites	^		^			
EDUC 2310*	Foundations of Education (3)	Х	X	X	X	T	
EDUC 2330*	Educational Psychology I: Child Growth and Development (3)	X	X	X	X	X	
ENGL 2131*	Literature of Children and Adolescents (3)	X	X	X	X		
SPED 2100 / 6101*	Survey of Students with Exceptionalities (3)	X	X	X	X		X
EDCP 2101 / 6101*	Introduction to Educational Technology (3)	X	X	X	X		
EDUC 3410 / 7410	Classroom Management & Responsive Learn Envirments(2)	X	X	X	X		
EDUC 3550 / 7440	Applied Educational Psychology (3)	X	X	X	X		
EDEC 3099 / 6099	Developmentally Appropriate Practices in ECE (3)	X	X	X	X		
EDEC 3570 / 7570	Assessment and Differentiated Instruction in EC (3)	X	X	X	X	X	X
EDEC 3590	STEAM in Education (3)	X	X	X	X		
EDEC 4550 / 6550	Family, Community, and Culture (3)	X	X	X	X	X	X
EDEC 4551 / 6551	Field Experiences 1: Infants and Toddlers (1)	X	X	X	X	X	
EDEC 4560 / 6560	Science and SS Methods, CRTL & Excep Learners (3)	X	X X	X X	X X	X X	X
EDEC 4561 / 6561 EDEC 4570 / 6570	Field Experiences 2: Preprimary Grades (1) Literacy Methods in Early Childhood Education (3)	X	X	X	X	X	X
EDEC 4571 / 6571	Field Experience 3: Literacy in Primary Grades (1)	X	X	X	X	X	Α
EDEC 45/1/65/1 EDEC 4580 / 6580	Math Methods in Early Childhood (3)	X	X	X	X	Α	
EDEC 4581 / 6581	Field Experience 4: Math in Primary Grades (1)	X	X	X	X		
EDEC 45817 0581	Research & Issues in Education I (3)			A	X		X
EDEC 4820	Leadership and Management in Early Childhood (3)		X				
EDEC 4899	Practicum in Early Childhood Education (9)		X				
EDEC 4999 / 8999	Student Teaching in Early Childhood Education (12)	X		X	X		

Bachelor of Arts in Early Childhood Education

- -Option 1: initial licensure
- -Option 2: non-licensure/Director Credential
- -Option 3: initial licensure (teacher workforce)

PROGRAM OVERVIEW: OPTION 1, LICENSURE



Candidates:

- Students who do not have a bachelor's degree
- Students who seek initial licensure with an endorsement in Early Childhood Education (birth to grade 2)

Certifications earned:

- Illinois Professional Educator License (PEL)
- Early Childhood Endorsement, Birth to Grade 2
- Early Childhood Special Education Approval Endorsement (Pre-K)
- ESL Endorsement, PreK-12
- IL Gateways Credentials: Early Childhood (ECE): levels 1-5, Infant Toddler (ITC): levels 1-3

All students enrolled in this program must complete 121 hours of coursework:

- 49-52 hours in General Education coursework
- 60 hours in Professional Education coursework
- 18 hours in Teacher Specialization coursework (ESL)

Class Delivery

Time: daytime and some evening; Modality: face-to-face and some online asynchronous (ESL)

Students must also:

- complete over 250 hours of observational and clinical experience in the field
- complete a student teaching placement (8 hours/day, 5 days/week for 15 weeks)
- pass the EC Content Area (206) Exam of the Illinois Licensure Testing System





PROGRAM OVERVIEW: OPTION 2, DIRECTOR'S CREDENTIAL (NON-LICENSURE)

Candidates:

- Students who do not have a bachelor's degree
- Students do not seek initial licensure

Certifications earned:

- IL Gateways Credentials, Early Childhood
 - Early Childhood (ECE) levels 1-5
 - Infant Toddler (ITC) levels 1-3
 - Director (IDC) levels 1-2

All students enrolled in this program must complete 121 hours of coursework:


- 49-52 hours in General Education coursework
- 60 hours in Professional Education coursework
- 18 hours in Teacher Specialization coursework (ESL)

Class Delivery

- Time: daytime and some evening
- Modality: face-to-face and some online

Students must also:

- complete over 250 hours of observational and clinical experience in the field
- complete a practicum experience (8 hours/day, 4 days/week for 12 weeks)





PROGRAM OVERVIEW: OPTION 3, LICENSURE TEACHER WORKFORCE



Candidates:

- Students who do not have a bachelor's degree
- Students who seek initial licensure with an endorsement in Early Childhood Education (birth to grade 2)
- Students must be working in the incumbent workforce; teacher in a childcare center or a paraprofessional in a school

Certifications earned:

- Illinois Professional Educator License (PEL)
- Early Childhood Endorsement, Birth to Grade 2
- Early Childhood Special Education Approval Endorsement (Pre-K)
- ESL Endorsement, PreK-12
- IL Gateways Credentials: Early Childhood (ECE), levels 1-5, Infant Toddler (ITC), levels 1-3

All students enrolled in this program must complete 121 hours of coursework:

- 49-52 hours in General Education coursework
- 60 hours in Professional Education coursework
- 18 hours in Teacher Specialization coursework (ESL)

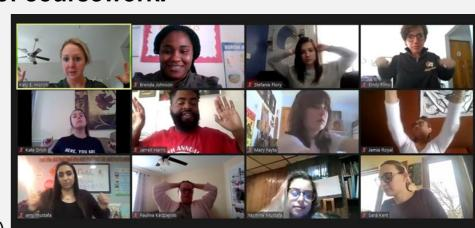
Class Delivery

Time: evening; Modality: online synchronous (at a scheduled class time)

Students must also:

- complete over 250 hours of observational and clinical experience in the field
- complete a student teaching placement (8 hours/day, 5 days/week for 15 weeks)
- pass the EC Content Area (206) Exam of the Illinois Licensure Testing System





COURSEWORK GENERAL EDUCATION



Gen Eds (49-52 hours)

- Math (6)
- Science (10)
 - 3 life, 3 earth, 3 physical, 1 lab
- Written communication (6)
- Oral communication/speech (3)
- Health (3)
- World Geography (3)
- Psychology (3)
- American Government (3)
- U.S. History (3)
- Humanities (3)
- ENGL 2131, Children's Literature (3)
- Fine Arts (3)
- Non-Western Humanities or Third World Culture (3) *only if art does not count



COURSEWORK PROGRAM, OPTION 1 (INITIAL LICENSURE)



Introductory Courses (4 courses, 12 hours)

- SPED2100: Survey of Students with Exceptionalities (3)
- EDCP2101: Introduction to Educational Technology (3)
- EDUC2310: Foundations of Education (3)
- EDUC2330: Educational Psychology I Child Growth and Development (3)
- ENGL2131: Literature of Children and Adolescents (3) *part of GenEds

Professional Education (14 courses, 42 hours)

- EDUC3550: Applied Educational Psychology
- EDEC3099: Developmentally Appropriate Practices in Early Childhood Education (3)
- EDUC3410: Classroom Management and Responsive Learning Environments (2)
- EDEC3570: Assessment & Differentiated Instruction in Early Childhood (3)
- EDEC3590: STEAM in Education (3)
- EDEC4550: Family, Community, and Culture (3)
- EDEC4551: Field Experience 1: Infants & Toddlers (1) *
- EDEC4560: Science and Social Studies, CRTL & Exceptional Learners (3)
- EDEC4561: Field Experience 2: Preprimary Grades (1) *
- EDEC4570: Literacy Methods in Early Childhood Education (3)
- EDEC4571: Field Experience 3: Literacy in Primary Grades (1) *
- EDEC4580: Math Methods in Early Childhood Education (3)
- EDEC4581: Field Experience 4: Math in Primary Grades (1) *
- · EDEC4999: Student Teaching in Early Childhood Education (12)

Total Hours: 121

^{*}field experiences must be taken at the same time as their corresponding methods course (co-requisite)

COURSEWORK PROGRAM, OPTION 2 (DIRECTOR'S CREDENTIAL)



Introductory Courses (4 courses, 12 hours)

- EDUC2310: Foundations of Education (3)
- EDUC2330: Educational Psychology I Child Growth and Development (3)
- SPED2100: Survey of Students with Exceptionalities (3)
- EDCP2101: Introduction to Educational Technology (3)
- · ENGL2131: Literature of Children and Adolescents (3)- part of Gen Eds

Professional Education (14 courses, 42 hours)

- EDUC3550: Applied Educational Psychology (3)
- EDEC3099: Developmentally Appropriate Practices in Early Childhood Education (3)
- EDUC3410: Classroom Management & Responsive Learning Environments (2)
- EDEC3570: Assessment & Differentiated Instruction in Early Childhood (3)
- EDEC3590: STEAM in Education (3)
- EDEC4550: Family, Community, and Culture (3)
- EDEC4551: Field Experience 1: Infants & Toddlers (1) *
- EDEC4560: Science and Social Studies Methods, CRTL & Exceptional Learners (3)
- EDEC4561: Field Experience 2: Preprimary Grades (1) *
- EDEC4570: Literacy Methods in Early Childhood Education (3)
- EDEC4571: Field Experience 3: Literacy in Primary Grades (1) *
- EDEC4580: Math in Early Childhood Education (3)
- EDEC4581: Field Experience 4: Math in Primary Grades (1) *
- · EDEC4820: Leadership and Management in ECE (3)
- · EDEC4899: Practicum in ECE (9)

Total Hours: 121

COURSEWORK PROGRAM, OPTION 3 (WORKFORCE)



Introductory Courses (4 courses, 12 hours)

- EDUC2310: Foundations of Education (3)
- EDUC2330: Educational Psychology I Child Growth and Development (3)
- SPED2100: Survey of Students with Exceptionalities (3)
- EDCP2101: Introduction to Educational Technology (3)
- · ENGL2131: Literature for Children and Adolescents (3)- part of Gen Eds

Professional Education (14 courses, 42 hours)

- EDUC3550: Applied Educational Psychology (3)
 - EDEC3555: Learning
 - EDEC3556: Classroom Management and Environments
 - EDEC3557: Assessment
- EDEC3099: Developmentally Appropriate Practices in Early Childhood Education (3)
- EDUC3410: Classroom Management and Responsive Learning Environments (2)
- EDEC3570: Assessment & Differentiated Instruction in Early Childhood (3)
 - EDEC3575: Assessment Practices
 - EDEC3576: Types of Assessments
 - EDEC3577: Differentiated Instruction and Culturally Relevant Assessments
- EDEC3590: STEAM in Education (3)
 - EDEC3595: The Arts and Integration
 - EDEC3596: Project-Based Learning
 - EDEC3597: STEAM

COURSEWORK PROGRAM, OPTION 3 (WORKFORCE) - Continued

EDEC4550: Family, Community, and Culture (3)

- EDEC4555: Family
- EDEC4556: Community
- EDEC4557: Culture
- EDEC4551: Field Experience 1: Infants & Toddlers (1) *
- EDEC4560: Science and Social Studies Methods, CRTL & Exceptional Learners (3)
 - EDEC4565: Science- Teaching and Learning
 - EDEC4566: Social Studies- Teaching and Learning
 - EDEC4567: CRTL & Exceptional Learners
- EDEC4561: Field Experience 2: Preprimary Grades (1) *
- EDEC4570: Literacy Methods in Early Childhood Education (3)
 - EDEC4575: Literacy & Language- Teaching and Learning
 - EDEC4576: Reading
 - EDEC4577: Writing & Literature
- EDEC4571: Field Experience 3: Literacy in Primary Grades (1) *
- EDEC4580: Math Methods in Early Childhood Education (3)
 - EDEC4585: math- Teaching and Learning
 - EDEC4586: Numbers, Operations & Algebraic Thinking
 - EDEC4587: Measurement, Geometry & Data
- EDEC4581: Field Experience 4: Math in Primary Grades (1) *
- · EDEC4999: Student Teaching in Early Childhood Education (12)

Total Hours: 121

^{*}field experiences must be taken at the same time as their corresponding methods course (co-requisite)

COURSEWORK TEACHING SPECIALIZATION (ESL)



Teaching Specialization - ESL Endorsement (18 hours)

- BBED4501: Teaching English as a Second Language (3)
- BBED4520: Foundations of Bilingual and ESL Education (3)
- BBED4525: Assessment of Language of Minority Students (3)
- BBED4530: Methods and Materials for Teaching in Bilingual Programs (3)
- BBED4538: Cross Cultural Education (3)
- BBED4977: Reading Strategies in the Bilingual and ESL Classroom (3)

- → These courses are required for our program.
- → As communities become more culturally diverse, teachers trained in English as a Second Language (ESL) remain in high demand.
- → A teacher with an ESL endorsement is more prepared to help students who tend to lag behind their English-speaking peers when not given the proper language resources.



COURSE OFFERINGS



Fall, Spring, and Summer

- SPED2100: Survey of Students with Exceptionalities (3)
- EDCP2101: Introduction to Educational Technology (3)
- EDUC2310: Foundations of Education (3)
- EDUC2330: Educational Psychology I Child Growth and Development (3)

Summer only

- EDEC3570: Assessment & Differentiated Instruction in Early Childhood (3)
- EDEC3590: STEAM in Education (3)
- BBED4538: Cross Cultural Education (3)
- BBED4977: Reading Strategies in the Bilingual and ESL Classroom (3)

Spring Only

 EDUC3410: Classroom Management & Responsive Learning Environments (2)

Fall and Spring

- EDUC3550: Applied Educational Psychology (3)
- EDEC3099: Developmentally Appropriate Practices in Early Childhood Education (3)
- EDEC4550: Family, Community, and Culture (3)
- EDEC4551: Field Experience 1: Infants and Toddlers (1)
- EDEC4560: Science and Social Studies, CRTL & Exceptional Learners (3)
- EDEC4561: Field Experience 2: Preprimary Grades (1)
- EDEC4570: Literacy Methods in Early Childhood Education (3)
- EDEC4571: Field Experience 3: Literacy in Primary Grades (1)
- EDEC4580: Math Methods in Early Childhood Education (3)
- EDEC4581: Field Experience 4: Math in Primary Grades (1)
- EDEC4820: Leadership and Management in Early Childhood Education (3)
- EDEC4899: Practicum in Early Childhood Education (9)
- EDEC4999: Student Teaching in Early Childhood Education (12)
- BBED4501: Teaching English as a Second Language (3)
- BBED4520: Foundations of Bilingual and ESL Education (3)
- BBED4525: Assessment of Language of Minority Students (3)
- BBED4530: Methods and Materials for Teaching in Bilingual Programs (3)
- ENGL2131: Literature of Children and Adolescents (3)

SUGGESTED SCHEDULE OPTION 1



Course Number	Course Title	Credits	FE Hours	Modality					
	Introductory Courses (taken as needed)								
ENGL 2131	Literature of Children and Adolescents (part of GenEds)	3		F2F, Online					
EDUC 2310	Foundations of Education	3	10	F2F					
EDUC 2330	Educational Psychology I: Child Growth and Development	3		F2F					
SPED 2100	Survey of Students with Exceptionalities	3	15	F2F, Online					
EDCP 2101	Introduction to Educational Technology	3		Online					
Semester 1 (fall/spri									
EDEC 3099	Developmentally Appropriate Practices in ECE	3		F2F					
EDUC 3410	Classroom Management & Responsive Learning Environments (spring)	2		F2F					
BBED 4520	Foundations of Bilingual & ESL Education (fall, spring, summer)	3	10	Online, F2F					
BBED 4501	Teaching English as a Second Language (fall, spring)	3	20	Online, F2F					
Semester 2 (summer	Semester 2 (summer)								
EDEC 3570	Assessment and Differentiated Instruction in EC	3		F2F					
EDEC 3590	STEAM in Education	3		F2F					
BBED 4538	Cross-cultural Education (summer)	3	10	Online, F2F					
BBED 4977	Reading Strategies in the Bilingual and ESL Classroom (summer)	3	20	Online, F2F					
Semester 3 (fall/spri	ing)								
EDUC 3550	Applied Educational Psychology	3	15	F2F					
EDEC 4550	Family, Community, and Culture	3		F2F					
EDEC 4551	Field Experience 1 - Infants & Toddlers	1	X	Supervisory					
EDEC 4560	Science and Social Studies Methods, CRTL & Exceptional Learners	3		F2F					
EDEC 4561	Field Experience 2 - Preprimary Grades	1	X	Supervisory					
BBED 4525	Assessment of Language Minority Students (summer)	3	20	Online, F2F					
Semester 4 (fall/spri	ing)								
EDEC 4570	Literacy Methods in Early Childhood	3		F2F					
EDEC 4571	Field Experience 3 - Literacy in Primary Grades	1	X	Supervisory					
EDEC 4580	Math Methods in Early Childhood	3		F2F					
EDEC 4581	Field Experience 4 - Math in Primary Grades	1	X	Supervisory					
BBED 4530	Methods and Materials for Teaching in Bilingual (fall, spring)	3	20	Online, F2F					
Semester 5 (fall/spri	ing)								
EDEC 4999	Student Teaching in Early Childhood Education	12	X	Supervisory					

PROGRAM SCHEDULE FALL START, OPTION 1



Course No.	Course Name	Credit Hours	Field Exp Total Hours	Field Experience Hours Info	Field Exp Location	Day/Time Delivery
	1 (Fall) - 15 weeks					
	Developmentally Appropriate Practice in ECE	3	2 hours	service learning	External site	Tuesday 9:00am-12:15pm
	Classroom Management & Responsive Learning Environments	2				Thursday 4:00 or 5:00pm
	courses vary (per individual plan)		varies			online
	2 (Spring) - 15 weeks					
EDEC 4550	Family, Community, & Culture	3	3 hours			Thursday 12:00-3:00pm
EDEC 4551	Field Experience 1: Infants and Toddlers	1	35+ hours	Infants & toddlers: 2.5 hrs/day, 1 day/week, for 14 wks	Family Development Center at GSU	Thursday 8:30am-11:30am
EDEC 4560	Science and Social Studies Methods, CRTL & Exceptional Learners	3				Tuesday 12:00-3:00pm
	Field Experience 2: Preprimary Grades		PreK:15 hours K: 20 hours	PreK: 2.5 hrs/day, 1 day/week, for 6 weeks K: 2.5 hrs/day, 1 day/week, for 8	PreK: childcare center K: K-2/Elem School	Tuesday 8:30am-11:30am
EDEC 3550	Applied Educational Psychology	3			Elementary	Tuesdays 4:30-7:20pm
	courses vary (per individual plan)		varies			online
	r 3 (Summer) - 7.5 weeks					
EDEC 3590	STEAM in Education	3				Tuesday & Thursdays 8:30am-12:00pm
EDEC 3570	Assessment & Differentiated Instruction in ECE	3				Mondays & Wednesdays 8:30am-12:00pm
BBED courses	courses vary (per individual plan)		varies			online
	4 (Fall) - 15 weeks					
	Literacy Methods in ECE	3				Tuesday 9:00am-12:00pm
EDEC 4571	Field Experience 3: Literacy in Primary Grades	1	36+ hours	1 full school day, 1 day/week, for 14 wks *shared with FE4	K-2 School -1 st /2 nd grade, literacy	Thursday 8am-4pm *shared FE3&4, same day
EDEC 4580	Math Methods in ECE	3				Tuesday 1:00-4:00pm
EDEC 4581	Field Experience 4: Math in Primary Grades	1	36+ hours	1 full school day, 1 day/week, for 14 wks *shared with FE3	K-2 School -1st/2nd grade, math/sci/ss	Thursday 8am-4pm *shared FE3&4, same day
	courses vary (per individual plan)		varies			online
Semester	5 (Spring) - 15 weeks					

SUGGESTED SCHEDULE OPTION 3



Course Number	Course Title	Credits	FE Hours	Modality
Introductory	Courses (taken as needed)			
ENGL 2131	Literature of Children and Adolescents (part of GenEds)	3		F2F, Online
EDUC 2310	Foundations of Education	3	10	F2F
EDUC 2330	Educational Psychology I: Child Growth and Development	3		F2F
SPED 2100	Survey of Students with Exceptionalities	3	15	F2F, Online
EDCP 2101	Introduction to Educational Technology	3		Online
Semester 1 (f	all)			
EDEC 3099	Developmentally Appropriate Practices in ECE	3		F2F
EDUC 3410	Classroom Management and Responsive Learning Environments	2		Online
BBED 4520	Foundations of Bilingual & ESL Education (fall, spring, summer)	3	10	Online, F2F
BBED 4501	Teaching English as a Second Language (fall, spring)	3	20	Online, F2F
Semester 2 (s	pring)			
EDUC 3550	Applied Educational Psychology EDEC 3555: Learning EDEC 3556: Classroom Management and Environments EDEC 3557: Assessment	3	15	online
EDEC 4550	Family, Community, and Culture EDEC 4555: Family EDEC 4556: Community EDEC 4557: Culture	3		online
EDEC 4551	Field Experience 1 - Infant & Toddlers	1	X	Supervisory
EDEC 4560				Online
EDEC 4561	Field Experience 2 - Preprimary Grades	1	x	Supervisory
BBED 4530	Methods and Materials for Teaching in Bilingual (fall, spring)	3	20	Online, F2F
Semester 3 (s	ummer)			
EDEC 3570	Assessment and Differentiated Instruction in EC EDEC 3575: Assessment Practices EDEC 3576: Types of Assessments EDEC 3577: Differentiated Instruction & Culturally Relevant Assessments	3		Online

EDEC 3590	STEAM in Education EDEC 3595: The Arts and Integration EDEC 3596: Project-Based Learning EDEC 3597: STEAM	3		Online		
BBED 4538	Cross-cultural Education	3	10	Online, F2F		
BBED 4977	Reading Strategies in the Bilingual and ESL Classroom (summer)	3	20	Online, F2F		
Semester 4 (fa	ill)					
EDEC 4570	Literacy Methods in Early Childhood EDEC 4575: Literacy & Language- Teaching and Learning EDEC 4576: Reading EDEC 4577: Writing & Literature	3		F2F		
EDEC 4571	Field Experience 3 - Literacy in Primary Grades	1	X	Supervisory		
EDEC 4580	Math Methods in Early Childhood EDEC 4585: Math- Teaching and Learning EDEC 4586: Numbers, Operations & Algebraic Thinking EDEC 4587: Measurement, Geometry & Data	3		F2F		
EDEC 4581	Field Experience 4 - Math in Primary Grades	1	X	Supervisory		
BBED 4530	Methods and Materials for Teaching in Bilingual (fall, spring)	3	20	Online, F2F		
Semester 5 (fall/spring)						
EDEC 4999	Student Teaching in Early Childhood Education	12	х	Supervisory		

PROGRAM SCHEDULE FALL START, OPTION 3



EDEC	Developmentally Appropriate Practice in ECE	3				Online synch or asynch
3099					Tuesday 5:00-8:00pm	
EDUC 3410	Classroom Management and Responsive Learning Environments	2			Wednesday 4:30-6:30pm or 5:00- 7:00pm	Online synch
BBED 4501	Teaching English as a 2" Language	3	20	ESL classroom	online	Online
BBED 4520	Foundations of Bilingual and ESL Education	3	10	ESL classroom	Online	Online
	nester 2 (Spring) - 15 weeks					
EDEC 4550	Family, Community, & Culture EDEC 4555: Family EDEC 4556: Community EDEC 4557: Culture	3			Wednesday 5:00-8:00pm	Online synch and/or online asynch
EDEC 4551	Field Experience 1: Infants & Toddlers	1	х	2.5 hrs/day, 1 day/week, for 14 wks	T or W or R 8:30-11:30am*	Supervisory; at FDC at GSU
EDEC 4560	Science and Social Studies Methods, CRTL & Exceptional Learners EDEC 4565: Science - Teaching & Learning EDEC 4566: Social Studies - Teaching & Learning EDEC 4567: CRTL & Exceptional Learners	3			Monday 5:00-8:00pm	Online synch and/or online asynch
EDEC 4561	Field Experience 2: Preprimary Grades	1	х	PreK or K: 2.5 hrs/day, 1 day/wk, for 15 wks	T or W or R 8:30-11:30am*	Supervisory; at center or school
EDUC 3550	Applied Educational Psychology EDEC 3555: Learning EDEC 3556: Classroom Management & Environment EDEC 3557: Assessment	3	15	Observation; school	Tuesday 5:00-8:00pm	F2F
BBED 4525	Assessment of Language of Minority Students	3	20	ESL classroom	online	Online
Ser	nester 3 (Summer I, mid-May to end of June/be	ginni	ing of	July) - 7.5 weeks		
EDEC 3590	STEAM in Education EDEC 3595: The Arts and Integration EDEC 3596: Project-Based Learning EDEC 3597: STEAM	3			Tuesday & Thursday 5:00-8:00pm	Online synch and/or online asynch
EDEC 3570	Assessment & Differentiated Instruction in ECE EDEC 3575: Assessment Practices	3			Monday & Wednesday 5:00-8:00pm	Online synch and/or online asynch

	EDEC 3575: Types of Assessments EDEC 3577: Differentiated Instruction and Culturally Relevant Assessments					
Ser	nester 3 (Summer) - 12 weeks					
BBED 4538	Cross Cultural Education	3	10	ESL classroom	online	Online
BBED 4977	Reading Strategies in Billingual ESL Classes	3	20	ESL classroom	online	Online
Ser	nester 4 (Fall) - 15 weeks					
EDEC 4570	Literacy Methods in ECE EDEC 4575: Literacy & Language - Teaching and Learning EDEC 4576: Reading EDEC 4577: Writing & Literature	3			Wednesday 5:00-8:00pm	Online synch and/or online asynch
EDEC 4571	Field Experience 3 - Literacy in Primary Grades	1	х	1 full school day, 1 day/week, for 15 wks	W or R, 8am-4pm* *FE3de4, same day	Supervisory; at K-5 school
EDEC 4580	Math Methods in ECE EDEC 4585: Math - Teaching and Learning EDEC 4586: Numbers, Operations & Algebraic EDEC 4587: Measurement, Geometry & Data	3			Monday 5:00-8:00pm	Online synch and/or online asynch
EDEC 4581	Field Experience 4 - Math in Primary Grades	1	х	1 full school day, 1 day/week, for 15 wks	W or R, 8am-4pm* *FE3&4, same day	Supervisory; at K-5 school
BBED 4530	Methods & Materials for Teaching in Bilingual	3	20	ESL classroom	online	Online
Ser	mester 5 (Spring) - 15 weeks					
EDEC 4999	Student Teaching in Early Childhood Education	12	х	8 hrs/day, 5 days/ week for 15 weeks	Monday-Friday 8:00am-4:00pm	Supervisory, with seminars

PROGRAM AND DEGREE REQUIREMENTS



- Attain a GPA of 3.0 or better in all Professional Education and Teaching Specialization coursework,
 earning a grade of 'B' or better in all courses
- Complete all coursework at Governors State University within five calendar years
- Be in good standing with the university and program
- Complete trainings: background check, FERPA, Mandated Reporting, Emergency Response, and Behavior Intervention/Conflict Resolution
- Earn satisfactory scores on assessments of professional dispositions and exhibit expected dispositions
- Maintain satisfactory candidate progress as defined in the Early Childhood Education Program Handbook
- Successfully complete all key assessments and field placements, including student teaching
- Pass the ILTS EC Content Area Exam (licensure only)

Master of Arts in Early Childhood Education

Initial Licensure

PROGRAM OVERVIEW M.A. (INITIAL LICENSURE)



Candidates:

- Students who have a bachelor's degree
- Students who do not have a teaching license (PEL)
- Students who seek initial licensure with an endorsement in Early Childhood Education (birth to grade 2)

Certifications earned:

- Illinois Professional Educator License (PEL)
- Early Childhood Endorsement, Birth to Grade 2
- Early Childhood Special Education Approval Endorsement, (Pre-K)
- IL Gateways Credentials
 - Early Childhood (ECE), levels 1-6
 - Infant Toddler (ITC), levels 1-3

Coursework:

- 40 hours in Professional Education coursework, including field experiences
- Course Time: evenings
- Course Modality: online synchronous (at a scheduled class time)

Other requirements:

- complete over 250 hours of observational and clinical experience in the field
- complete a student teaching experience (8 hours/day, 5 days/week for 15 weeks)
- pass the EC Content Area (206) Exam of the Illinois Licensure Testing System

COURSEWORK



Prerequisite Courses (5 courses, 15 hours)

- EDUC2310: Foundations of Education (3)
- EDUC2330: Educational Psychology I Child Growth and Development (3)
- SPED6101: Survey of Students with Exceptionalities (3)
- EDCP6101: Introduction to Educational Technology (3)
- ENGL2131: Children's Literature (3)

Professional Education (14 courses, 40 hours)

- EDEC6099: Developmentally Appropriate Practices in Early Childhood Education (3)
- EDEC6550: Family, Community, and Culture (3)
- EDEC6551: Field Experience 1: Infants and Toddlers (1) *
- EDEC6560: Science and Social Studies Methods, CRTL & Exceptional Learners (3)
- EDEC6561: Field Experience 2: Preprimary (1) *
- EDEC6570: Literacy Methods in Early Childhood Education (3)
- EDEC6571: Field Experience 3: Literacy in Primary Grades (1) *
- EDEC6580: Math Methods in Early Childhood Education (3)
- EDEC6581: Field Experience 4: Math in Primary Grades (1) *
- EDUC7410: Classroom Management and Responsive Learning Environments (2)
- EDUC7440: Applied Educational Psychology (3)
- EDEC7570: Assessment & Differentiated Instruction in Early Childhood (3)
- EDEC8810: Research and Issues in Education I (3)
- EDEC8999: Student Teaching in Early Childhood Education (9)

Total Hours: 40

^{*}field experiences must be taken at the same time as their corresponding methods course (co-requisite)

COURSE OFFERINGS



Fall Only

- EDEC6099: Developmentally Appropriate Practices in Early Childhood Education (3)
- EDUC7410: Classroom Management & Responsive Learning Environments
 (2)
- EDEC8810: Research and Issues in Education 1 (3)
- EDEC6570: Literacy in Early Childhood Education (3)
- EDEC6571: Field Experience 3: Literacy in Primary Grades (1)
- EDEC6580: Math, Science, and Social Studies in Early Childhood (3)
- EDEC6581: Field Experience 4: Math, Science, and Social Studies in Primary Grades (1)

Spring Only

- EDEC6550: Family, Community, and Culture (3)
- EDEC6551: Field Experience 1- Infants & Toddlers (1)
- EDEC6560: Preprimary Methods, Curriculum, & Exceptional Learners (3)
- EDEC6561: Field Experience 2: Preprimary Grades (1)
- EDEC8999: Student Teaching in Early Childhood Education (9)

Summer Only

- EDEC7570: Assessment & Differentiated Instruction in Early Childhood (3)
- EDUC7440: Applied Educational Psychology
 (3)

SUGGESTED SCHEDULE



Semester 1 - Fall			
EDEC 6099	Developmentally Appropriate Practices in ECE	3	
EDUC 7410	Classroom Management & Responsive Learning Environments	2	
EDEC 8810	Research and Issues in Education I	3	
Semester 2 - Sprin			
EDEC 6550	Family, Community, and Culture	3	
EDEC 6551	Field Experience 1 - Infants & Toddlers	1	FE Hours
EDEC 6560	Science and Social Studies Methods, CRTL & Exceptional Learners	3	
EDEC 6561	Field Experience 2 - Preprimary Grades	1	FE Hours
Semester 3 - Sumu EDUC 7440		2	FE Hours
	Applied Educational Psychology Assessment and Differentiated Instruction in EC	3	LE HOUIS
EDEC 7570	Assessment and Differentiated Instruction in EC	3	
Semester 4 - Fall			
EDEC 6570	Literacy Methods in Early Childhood	3	
EDEC 6571	Field Experience 3 - Literacy in Primary Grades	1	FE Hours
EDEC 6580	Math Methods in Early Childhood	3	
EDEC 6581	Field Experience 4 - Math in Primary Grades	1	FE Hours
Semester 5 - Sprin	ng		
EDEC 8999	Student Teaching in Early Childhood Education	9	FE hours, 5 days/week

Notes:

- Schedule, course offerings, days and times could change.
- Courses are only offered once a year.
- Some courses have prerequisites that are required to be followed.
- Field experiences must be taken at the same time as their corresponding methods course (corequisite).

PROGRAM SCHEDULE



Course	Course Name	Credit Hours	Field Exp Hours	Field Experience Info	Day/Time or Term	Modality/ Location
	Coursework: 15 credit hours (5 courses) - taken as neede					
ENGL 2131	Literature for Children & Adolescents	3			Fall and Spring	F2F, Online
EDUC 2310	Foundations of Education	3	10	observation, PreK-2	Fall, Spring, Summer	F2F, Online
EDUC 2330	Educational Psychology I	3			Fall, Spring, Summer	F2F, Online
SPED 6101	Survey of Students w Exceptionalities	3	15	observation, PreK-2	Fall, Spring, Summer	F2F, Online
EDCP 6101	Intro to Educational Technology	3			Fall, Spring, Summer	Online
	(Fall 2023) - 15 weeks					
EDEC 6099	Developmentally Appropriate Practice in ECE	3			Tuesday or Thursday 5:00-8:00pm	Online
EDUC 7410	Classroom Management and Responsive Learning Environments	2			Wednesday 5:00-7:00pm	Online
EDEC 8810	Research & Issues in Education I	3			Tuesday or Thursday 5:00-8:00pm	Online
Semester 2	(Spring 2024) - 15 weeks				•	
EDEC 6550	Family, Community, & Culture	3			Tuesday or Thursday 5:00-8:00pm	Online
EDEC 6551	Field Experience 1 - Infants and Toddlers	1	x	Inf /Tod: 2.5 hrs/day, 1 day/week for 15 wks	T or W or R 8:30-11:30am*	Supervisory, in the field
EDEC 6560	Science and Social Studies, CRTL, and Exceptional Learners	3			Tuesday or Thursday 5:00-8:00pm	Online
EDEC 6561	Field Experience 2 - Preprimary Grades	1	x	PreK or K: 2.5 hrs/day, 1 day/week for 15 wks	T or W or R 8:30-11:30am*	Supervisory, in the field
Semester 3,	(Summer 2024 - Session I) - 7.5 weeks, starting mid-May					
EDUC 7440	Applied Educational Psychology	3	15	observation, PreK-2 nd grade	Tuesday & Thursday 5:00-8:00pm	Online
	(Summer 2024 - Session II) - 7.5 weeks, starting end of J					
EDEC 7570	Assessment and Differentiated Instruction in ECE	3			Monday & Wednesday 5:00-8:00pm	Online
Semester 4	(Fall 2024) - 15 weeks					
EDEC 6570	Literacy Methods in ECE	3			Thursday 5:00-8:00pm	Online
EDEC 6571	Field Experience 3 - Literacy in Primary Grades	1	x	$1^{\rm st}/2^{\rm nd}$: full school day, 1 day/week for 15 wks	8:00am-4:00pm* FE3&4, same day	Supervisory, in the field
EDEC 6580	Math Methods in ECE	3			Tuesday 5:00-8:00pm	Online
EDEC 6581	Field Experience 4 - Math in Primary Grades	1	x	$1^{\rm st}/2^{\rm nd}$: full school day, 1 day/week for 15 wks	8:00am-4:00pm* FE3&4, same day	Supervisory, in the field
Semester 5,	(Summer 2025) - 15 weeks					
EDEC 8999	Student Teaching in Early Childhood Education	9	X	01 /1 51 / 15 15 1	Monday - Friday	Supervisory, with

PROGRAM AND DEGREE REQUIREMENTS



- Attain a GPA of 3.0 or better in all Professional Education and Teaching Specialization coursework,
 earning a grade of 'B' or better in all courses
- Complete all coursework at Governors State University within five calendar years
- Be in good standing with the university and program
- Complete trainings: background check, FERPA, Mandated Reporting, Emergency Response, and Behavior Intervention/Conflict Resolution
- Earn satisfactory scores on assessments of professional dispositions and exhibit expected dispositions
- Maintain satisfactory candidate progress as defined in the Early Childhood Education Program Handbook
- Successfully complete all key assessments and field placements, including student teaching
- Pass the ILTS EC Content Area Exam (licensure only)

Post-BAC Certificates in Early Childhood Education

- -EC Endorsement
- -EC SPED Approval

PROGRAM OVERVIEW POST-BAC CERTIFICATES



Candidates:

- Students who have a bachelor's degree
- Students who hold Professional Educator License (PEL); current educators

Certifications earned:

Early Childhood Endorsement, Birth to Grade 2

OR

Early Childhood Special Education Approval Endorsement, Pre-K

Coursework:

- EC Endorsement: 19 hours, including field experiences
- EC SPED Approval: 18 hours
- Course Time: evenings
- Course Modality: online synchronous (at a scheduled class time)

Other requirements:

EC Endorsement: pass the EC Content Area (206) Exam of the Illinois Licensure Testing System

COURSEWORK: EC ENDORSEMENT



- 1. EDEC6099: Developmentally Appropriate Practices in Early Childhood Education (4)
- 2. EDEC6550: Family, Community, and Culture (3)
- 3. EDEC6551: Field Experience 1-Infants & Toddlers (1)*
- 4. EDEC6560: Science and Social Studies Methods, CRTL & Exceptional Learners (3)
- 5. EDEC6561: Field Experience 2: Preprimary Grades (1)*
- 6. EDEC6570: Literacy Methods in Early Childhood Education (3)
- 7. EDEC6571: Field Experience 3: Literacy in Primary Grades (1)*
- 8. EDEC7570: Assessment & Differentiated Instruction in Early Childhood (3)

*field experiences must be taken at the same time as their corresponding methods course (co-requisite)

Total Hours: 19

SUGGESTED SCHEDULE: EC ENDORSEMENT



Fall only courses (15	Fall only courses (15 weeks)								
EDEC 6099	Developmentally Appropriate Practices in ECE	3							
EDEC 6570	Literacy Methods in Early Childhood	3							
EDEC 6571*	Field Experience 3: Literacy in Primary Grades	1	FE Hours						
Spring only courses	Spring only courses (15 weeks)								
EDEC 6550	Family, Community, and Culture	3							
EDEC 6551*	Field Experiences 1: Infants & Toddlers	1	FE Hours						
EDEC 6560	Science and Social Studies Methods, CRTL & Exceptional Learners	3							
EDEC 6561*	Field Experiences 2: Preprimary Grades	1	FE Hours						
Summer only courses – Summer Session II (7.5 weeks)									
EDEC 7570	Assessment and Differentiated Instruction in EC	3							
Total		18							

COURSEWORK: EC SPED APPROVAL



- 1. EDEC6550: Family, Community, and Culture (3)
- 2. EDEC6560: Science and Social Studies Methods, CRTL & Exceptional Learners (3)
- 3. EDEC6570: Literacy Methods in Early Childhood Education (3)
- 4. EDEC7570: Assessment & Differentiated Instruction in Early Childhood (3)
- 5. EDEC8810: Research and Issues in Education I (3)
- 6. SPED6101: Survey of Students with Exceptionalities (3)

Total Hours: 18

SUGGESTED SCHEDULE: EC SPED APPROVAL



Fall only courses (15 weeks)							
EDEC 6570	Literacy Methods in Early Childhood	3					
EDEC 8810	Research and Issues in Education I	3					
Spring only cour	ses (15 weeks)						
EDEC 6550	Family, Community, and Culture	3					
EDEC 6560	Science and Social Studies, CRTL & Exceptional Learners	3					
Summer only co	urses - Summer II, July 5-August 18 (7.5 weeks)						
EDEC 7570	Assessment and Differentiated Instruction in ECE	3					
Fall/Spring courses (15 weeks)							
SPED 6101	Survey of Students with Exceptionalities	3	Field Experience Hours: 15				
Total		18					

PROGRAM REQUIREMENTS



- Attain a GPA of 3.0 or better in all Professional Education and Teaching Specialization coursework, earning a grade of 'B' or better in all courses
- Complete all coursework at Governors State University within five calendar years
- Be in good standing with the university and program
- Complete trainings: background check, FERPA, Mandated Reporting, Emergency Response, and Behavior Intervention/Conflict Resolution
- Earn satisfactory scores on assessments of professional dispositions and exhibit expected dispositions
- Maintain satisfactory candidate progress as defined in the Early Childhood Education Program Handbook
- Successfully complete all key assessments
- Successfully complete all field placements, including student teaching (EC endorsement only)
- Pass the ILTS EC Content Area Exam (EC endorsement only)

Field Experiences

-Placements

-Courses and Requirements

-Guidelines

-Student Teaching

FIELD EXPERIENCES OVERVIEW



Field experiences are integrated into our program coursework to give students the opportunity to gain valuable training and professional connections.

These experiences include a variety of diverse settings from birth to 2nd grade. Candidates observe, engage, and teach lessons with infants/toddlers and children in preschool, kindergarten, and primary classrooms.

Candidates work with **quality mentor teachers** who serve as models, offer opportunities to teach and practice skills, and provide guidance and feedback.

Partner districts are selected for their commitment to a team approach in creating an inclusive culture focused on responsiveness to the educational needs of racially, culturally, linguistically, and economically diverse students.

Support is provided and scaffolded throughout the program for field experiences prior to student teaching or practicum.

^{*}some opportunities for job-embedded field experiences

FIELD EXPERIENCES PRIOR TO STUDENT TEACHING/PRACTICUM



Course #	Course Name	FE Hours
SPED 2100/6101	Survey of Students with Exceptionalities	15
EDUC 2310	Foundations of Education	10
EDUC 3550/7440	Applied Educational Psychology	15
EDEC 4551/6551	Field Experience 1: Infants & Toddlers	FE Hours
EDEC 4561/6561	Field Experience 2: Preprimary Grades	FE Hours
EDEC 4571/6571	Field Experience 3: Literacy in Primary Grades	FE Hours
EDEC 4581/6581	Field Experience 4: Math in Primary Grades	FE Hours
BBED 4501	Teaching English as a Second Language	20
BBED 4520	Foundations of Bilingual & ESL Education	10
BBED 4525	Assessment of Language of Minority Students	20
BBED 4530	Methods and Materials for Teaching in Bilingual Programs	20
BBED 4538	Cross-cultural Education	10
BBED 4977	Reading Strategies in the Bilingual and ESL Classroom	20

^{*} Students are required to document, track and submit verification of all field experiences.

FIELD EXPERIENCES: COURSES AND REQUIREMENTS



Professional Experiences (observations)

EDUC2310: Foundations of Education

- K-3 classroom; must be in a K-5 school
- 10 hours

EDUC3550/7440: Applied Educational Psychology

- K-3 classroom; must be in a K-5 school
- 15 hours

SPED2100/6101: Survey of Students w Exceptionalities

- K-3 SPED classroom; must be in a K-5 school
- 15 hours

Student Teaching Experience

EDEC4999/8999: Student Teaching

- Placement can be job-embedded (if preschool or higher, no infant or toddler classrooms)
- Grade level must be preschool (4-5 years), kindergarten,
 1st grade, or 2nd grade
- 8 hours/day, 5 days/week for 15 weeks

Clinical Experiences

EDEC4551/6551: FE1, Infants and Toddlers

- Infant and toddler classrooms
- 2.5 hours/day, 1 day/week, for 14 weeks

EDEC4561/6561: FE2, Preschool and Kindergarten

- Preschool classroom (3-5 years old)
 - 2.5 hours/day, 1 day/week, for 6 weeks
- Kindergarten classroom
 - 2.5 hours/day, 1 day/week, for 8 weeks

EDEC4571/6571: FE3, Literacy in Primary Grades and EDEC4581/6581: FE4, Math in Primary Grades

- 1st or 2nd grade classroom; must be in a K-5 school
- 1 full school day, 1 day/week, for 14 weeks

FIELD EXPERIENCES: PLACEMENTS



Some field experience placements are already set up, which make it easier because:

- candidates do not have to find their own placement that is approved
- candidates are together to support each other
- the schools/teachers are familiar with our program, guidelines, and requirements

Candidates in the workforce (BA option 3 and MA) <u>may</u> be able to find their own placements for some field experiences; however, the following guidelines must be met:

- · field experiences must occur at the designated course grade level (in a classroom for the age group specified for that course)
- school/center sites must be high quality, licensed, and be approved by the university supervisor (or on the approved list)
- · sites must be located in a safe neighborhood within a 20-mile radius of the GSU campus
- · candidates, directors/principals, and mentor teachers must follow our field experience guidelines
- · candidates are responsible for getting an MOU agreement with their center/school
- placement site and day/time must be finalized and approved by the university supervisor and the school prior to the start of the second week of the semester

FIELD EXPERIENCES: JOB-EMBEDDED: GUIDELINES



Guidelines for field experiences day/time:

- Day to complete field experience hours must be Tuesday, Wednesday, or Thursday
- Day selected to complete field experience hours must be the same each week for the entire semester
- Time must be in the morning for infants, toddlers, and preschoolers
- Time selected cannot be during large blocks of noninstructional time, such as arrival, naptime, lunch or specials; candidates must choose hours that include the most instructional time
- Time selected to complete field experience hours must be the same each week for the entire semester
- Time selected must be consecutive (i.e. completed without a break)
- FE3 and FE4 must be completed on the same day (i.e. candidates spend the entire school day in the same classroom)
- Day and time must be approved by university supervisor

Guidelines for field experience placement sites:

- Located in a safe neighborhood within a 20-mile radius of GSU's campus (a request can be made prior 1 month prior to the semester starting for a placement outside of that range; however, requests may not be approved).
- Demonstrates high-quality
- Allows university supervisors to observe
- Allows recording of videos for edTPA (if applicable)
- Has a MT who is willing to mentor (provide feedback, regularly communicate, give opportunities to teach, evaluate, complete forms, etc.)
- Allows ST to teach and take over classroom for 7-8 weeks, as well as complete assignments required by the field experience courses
- Placement must be approved by university supervisor
- Note: if the center/school is not on the approved list, it is strongly suggested to get approval from the program coordinator or university supervisor prior to talking to the center/school just to make sure it is an okay site before going through all the steps.

STUDENT TEACHING



Student teaching occurs during the spring or fall semester. Requirements include:

- 8 hours/day, 5 days/week for 15 weeks
- Grade level must be preschool (4-5 years), kindergarten, 1st grade, or 2nd grade
- Guidelines for placement sites must be followed as listed for field experiences

To be admitted to student teaching, candidates must:

- submit the application for student teaching
 - NOTE: The student teaching application must be submitted to the Coordinator of Field Experiences by the provided deadline. Candidates should work with their Program Advisors in preparing this application.
 Applications must be submitted the year prior to student teaching. Fall applications must be submitted by October 1st, and spring applications must be submitted by February 1st.
- complete all program coursework maintaining a G.P.A. of 3.0 or higher, with a grade of "B" or better
- pass the Early Childhood Content Area (206) Exam of the Illinois Licensure Testing System

To pass student teaching, candidates must:

- attend all seminars and meetings with university supervisor
- complete and pass all assignments for student teaching
- pass the edTPA or C-PAST evaluation

Licensure and Credentials

-Content Exam

-Licensure

-Gateways Credentials

-Subsequent Endorsements

CREDENTIALS: ILLINOIS GATEWAYS TO OPPORTUNITY



About Gateways

- <u>Gateways Credentials</u> are symbols of early childhood professional achievement that validate knowledge, skills and experience. They are achievements and credentials that some centers require of their teachers.
- Gateways Credentials are awarded and recognized by the Illinois Department of Human Services (IDHS) Bureau of Child Care and Development. They are required for some Circles of Quality in ExceleRate Illinois and can be used to help with employment decisions in early learning programs.
- Gateway Registry membership qualifies you for <u>scholarships</u> to continue your education

Gateways Membership & Account

- Sign up for an account: Register
- When you start the program, apply for <u>Gateways</u> credentials
 - submit a current transcript
 - apply for ECE and ITC Credentials
- When you graduate, you will reapply
 - submit your official GSU transcript
 - apply for these credentials:
 - -Early Childhood (ECE), Levels 2-5
 - -Infant/Toddler (ITC), Levels 2-3
 - -Director (IDC), Levels 1-2 *for option 2 only



Early Childhood Education Credential Levels	Description		
ECE Level 1	Requires a series of 16 trainings offered online at i-learning or locally through your CCR&R.		
ECE Levels 2-4	Requires ECE college education, training, and field experience.		
ECE 5	Bachelor Degree in ECE		
ECE Level 6	Graduate Degree in ECE + PD		
Infant Toddler Credential (ITC 1-3)	College credits and training from Birth – Age 3		
Illinois Director Credential (IDC 1-2)	Additional administrative course and practicum		

PROFESSIONAL EDUCATOR LICENSE (PEL) ISBE



About ISBE and Licensure

- An <u>educator license</u> allows you to teach in Illinois public schools.
- Teacher certification in Illinois is overseen by the <u>Illinois State Board of Education (ISBE)</u>. They award one full certification called a Professional Educator License (PEL). The PEL is valid for five years and can be renewed by completing professional development credits and paying the \$10 registration fee.
- Information regarding licensure and requirements for licensure on the ISBE Licensure Requirements webpage.

ELIS Account

- > You must create an ELIS account with ISBE.
- After creating an account, you also need to apply for a substitute license.
- The ELIS account will establish an Individual Employee Identification Number (IEIN) that will remain with you throughout your career as an Illinois educator.
- It is important to use the same name each time you take a test to ensure that you do not create a second account.

having multiple accounts can create many discrepancies with licensure and employment

Licensure Process

Pre-entitlement

- At the beginning of each term, advisors will send a list of professional educator candidates to the University's Licensure Officer (LO) — Dr. Amy Vujaklija.
- The LO will subsequently pre-entitle the candidates via IWAS system.
 - This pre-entitlement will prevent candidates from prematurely applying for a license.

Illinois

State Board of

Entitlement

- At the conclusion of each semester, advisors will recommend graduates who have completed all program and licensure requirements for ISBE licensure to the LO.
- The LO verifies the following before processing the entitlement:
 - Final grades
 - Degree confirmation (this will appear at the bottom of the unofficial transcript)
 - No holds on your GSU student record
 - All State required tests have been passed, including edTPA (if applicable).
 - Grade of A or B in student teaching
 - Grades will be posted within eight days of the semester's end.
 - The Registrar's office will perform a compliance review for program requirements before a degree is posted to an official transcript.
- Once the LO processes your entitlement, you will be notified via your GSU email.

EC CONTENT EXAM ILLINOIS LICENSURE TESTING SYSTEM (ILTS)



Format	Computer-based test; 100 multiple-choice questions			
Time	 3 hours and 30 minutes total appointment time; 15 minutes for CBT tutorial and nondisclosure agreement 3 hours and 15 minutes testing time 			
Test Dates Administered by appointment year-round, Monday through Saturday (excluding holidays). Seat Availability.				
Test Sites	Located in Illinois and nationwide. Locate a Test Center.			
Passing Score	240 Testing System			
Test Fee	\$122. View payment information.			
Score Reporting	Preliminary test results are provided at the test center at the conclusion of your test session. Actual score reports are released as scheduled; view score report dates.			
Testing Policies	When you register, you must agree to abide by all testing rules and policies. Read them here.			
Prepare View the preparation materials available for this test. We also offer Content Exam Prep Sessions to help you prepare for taking the exam. facilitated by one of our EC faculty members and held each semester, including sur				

Students must pass the EC Content Exam prior to graduating.

PROFESSIONAL EDUCATOR LICENSE (PEL) ISBE



Licensure Process

1. ELIS Account

- Upon becoming a professional educator candidate, you must <u>create an ELIS account</u>.
- This account will establish an Individual Employee Identification Number (IEIN) that will remain with you throughout your career as an Illinois educator.
- It is important to use the same name each time you take a test to ensure that you do not create a second account.
 - having multiple accounts can create many discrepancies with licensure and employment.

2. Pre-entitlement

- At the beginning of each term, advisors will send a list of professional educator candidates to the University's Licensure Officer (LO) —
 Dr. Amy Vujaklija.
- The LO will subsequently pre-entitle the candidates via IWAS system.
 - This pre-entitlement will prevent candidates from prematurely applying for a license.

3. Entitlement

- At the conclusion of each semester, advisors will recommend graduates who have completed all program and licensure requirements for ISBE licensure to the LO.
- The LO verifies the following before processing the entitlement:
 - Final grades
 - Degree confirmation (this will appear at the bottom of the unofficial transcript)
 - No holds on your GSU student record
 - All State required tests have been passed, including edTPA (if applicable).
 - Grade of A or B in student teaching
 - Grades will be posted within eight days of the semester's end.
 - The Registrar's office will perform a compliance review for program requirements before a degree is posted to an official transcript.
- Once the LO processes your entitlement, you will be notified via your GSU email.

PROFESSIONAL EDUCATOR LICENSE (PEL) ISBE



Licensure Process

What you MUST do:

- Allow at least 3-6 weeks after the semester concludes for the verification steps to occur.
- Be patient and watch your GSU email for notification from <u>avujaklija@govst.edu</u> and register your license online with a credit card.
- Procedures for applying and registering your license will be included as an attachment with the email notification.

Registering your license:

- You should register your license within six months of its issuance, or it will lapse and be invalid for public school employment.
- If your license lapses, you must pay a \$500 reinstatement fee or complete 9 semester hours of coursework in one of your endorsement areas to reinstate your license.
- You should register your license in your ELIS account and identify the regional office of education in the county where you work.
- Non-public and retired educators register in the county where they live.

SUBSEQUENT ENDORSEMENTS



Optional <u>Subsequent Endorsements through ISBE</u> are available for candidates who earn a degree in Early Childhood Education and have a teaching license (PEL):

- ESL, K-12
 - 6 additional courses with clinical field experiences
- Bilingual
 - 1 additional course, after taking the 6 ESL courses
 - Pass the TLP test for the designation language
- SPED/LBS1
 - 12 additional credit hours
 - Pass the ILTS LBS1 Content Exam
- Elementary Education, Grades 1-6
 - 18 additional credit hours
 - Pass the ILTS Elementary Education Grades 1—6 content (305) exam

Expectations of Candidates

-Dispositions

-Student Progress

-Workload

DISPOSITIONS



The EDEC faculty evaluate each candidate's performance in both academic and practical settings and assess the dispositions displayed as the candidate encounters challenges, works with children and other education professionals, and pursues their own development. Candidates' professional dispositions are reviewed each semester by the EDEC faculty with the EPPU Dispositions Assessment for Initial Educator Preparation in the following areas:

- Collaboration The candidate cooperates with other educational professionals, parents/guardians, and the community to develop enhanced learning opportunities for all learners.
- Respect for Student Diversity The candidate demonstrates respect for and valuing of learners with a range of strengths and needs from diverse races/ethnicities, cultures, socioeconomic backgrounds, languages, sexual orientations, genders, and gender identities.
- Professional Judgment and Behavior The candidate demonstrates professional judgment and behavior in preparation for,
 presentation to, and communication with learners, other education professionals, parents/guardians, and community members.
- Ethical Behavior The candidate demonstrates ethical behavior in teaching and other interactions with learners and other members of the school/university community.
- **Impact on Learning -** The candidate implements instruction based on best practices, assesses effectiveness of instruction for diverse learners with a range of strengths and needs, and reflects upon differentiation of subsequent instruction for all learners.
- Acceptance and Implementation of Feedback The candidate seeks feedback on all aspects of their teaching, refining knowledge and skills that contribute to effectiveness as an educator.
- **Commitment to Learning** The candidate demonstrates a continuing enthusiasm for learning that transcends the biases of personal frames of reference.

STUDENT PROGRESS



The program faculty members **monitor and evaluate student progress continually**. The section, Licensure of Teachers and Other School Professionals, in this catalog provides a general description of the standards used to evaluate student progress.

- To continue in the program, candidates must earn a grade of "B" or better in all coursework. If a student fails any professional education course, they do not progress to any of the next semester's professional education courses until they have repeated the failed (less than a B) course and earned a B or better. Candidates can be dismissed from the program for not earning a grade of "B" or better in all program coursework, as well as for dispositional and professionalism issues. Failure to meet expectations for any of the items in a course or in the program policies may result in dismissal from the program. Candidates may be put on an individual progress plan or removed from the program for any issue brought forth by the program faculty.
- The faculty may permit a candidate to progress conditionally. In such cases, faculty review of the applicant's record and performance identifies evidence that the student is likely to be successful in the program. The status of all students permitted to progress conditionally is reviewed by the appropriate professional (i.e. advisor, program coordinator, chair, other faculty, etc.) each semester, and students are informed accordingly of the conditions necessary for them to be transferred to good standing status. When conditions are met, the candidates are transferred to good standing status.
- Students may not be admitted to the culminating project without achieving good standing status. Conditional continuation is an option for program decisions. Candidates neglecting to meet state requirements for teacher licensure are not eligible to progress conditionally.

WORKLOAD



College-level skills are expected:

- Writing
- Communication
- Research
- Technology

Use university resources (take initiative to get support)

Professionalism

- Disposition
- Demeanor
- Behavior
- Communication (oral and written)
- Blackboard

Via

Assignments

- Complete on time
- Follow Guidelines
- Use rubrics
- Keep track of and complete all forms

Research indicates that successful students estimate spending 2-3 hours outside of class studying for every hour in class, per week.

For a typical 3 credit hour course, it would be <u>7-9 hours</u> per week outside of class.

Resources for EC Students

-University Resources

-Student Support Blackboard Shell

ECE PROGRAM RESOURCES: WEBPAGES



ECE Program at GSU: https://www.govst.edu/earlychildhoodeducation/

- Founded on research-based best practices, as well as classic and current educational theory
- Emphasizes processes of guided inquiry and reflective analysis in order to bring about candidates' conceptual development and growth of their professional selves
- Provides opportunities to apply knowledge and connect theory to practice in schools and centers that reflect the diverse community
- Promotes equity, culturally responsive teaching practices, and educating the whole child
- Integrates various technology for learning and teaching purposes

For help with applying and advising, as well as general information about program, watch these videos:

About the Program

Admissions

Advising

Hear from our students to learn why our program stands out:

• Sylvia • Monica • Sara • Alex • Vicky



Program Pathways

The Early Childhood Education program at Governors State University prepares future educators to work with families and children from birth through second grade in a variety of positions, including teaching in classrooms and other settings serving English Language Learners and children with special needs. Do you want to make an impact in your community and on the future? We have the program you need.

Undergraduate Programs

For candidates who seek a bachelor's degree in Early Childhood Education:

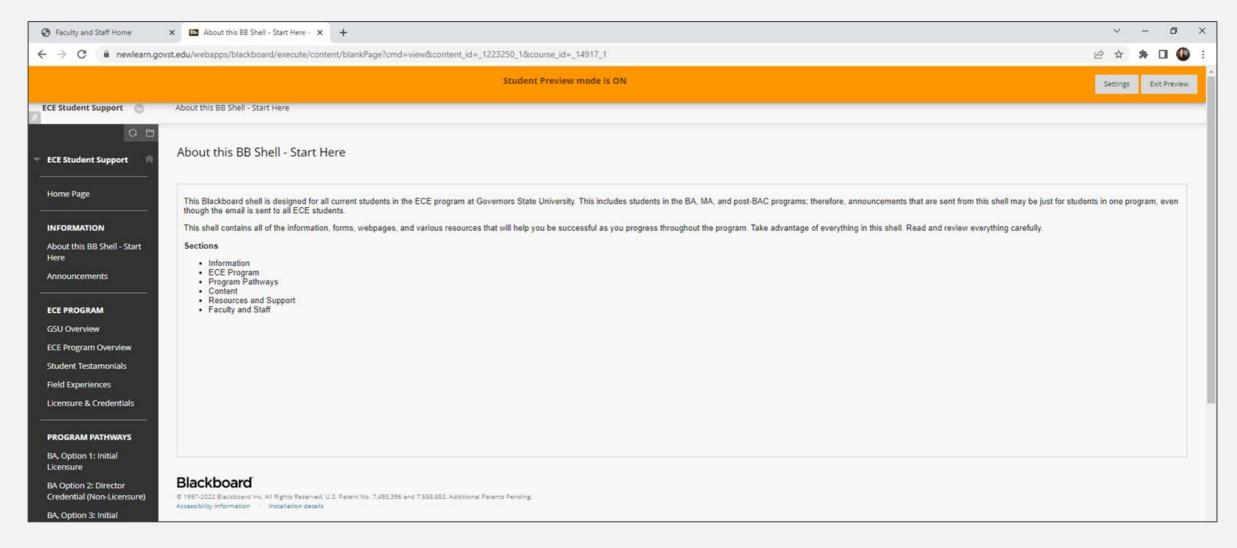
- Bachelor of Arts in Early Childhood Education Initial Licensure (Option 1)
- Bachelor of Arts in Early Childhood Education Director Credential, Non-Licensure (Option 2)
- Bachelor of Arts in Early Childhood Education Initial Licensure for the Incumbent Workforce (Option 3)

Graduate Programs

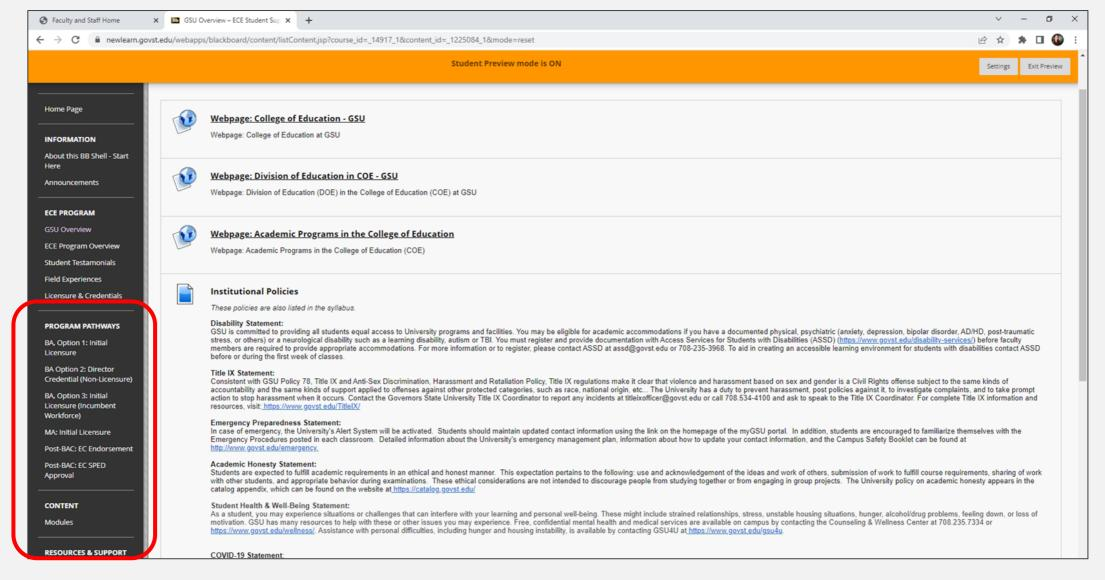
For candidates with a B/A/ and no teaching license who seek initial licensure:

- Master of Arts in Early Childhood Education Initial Licensure
- Master of Arts in Early Childhood Education Initial Licensure for the Incumbent Workforce

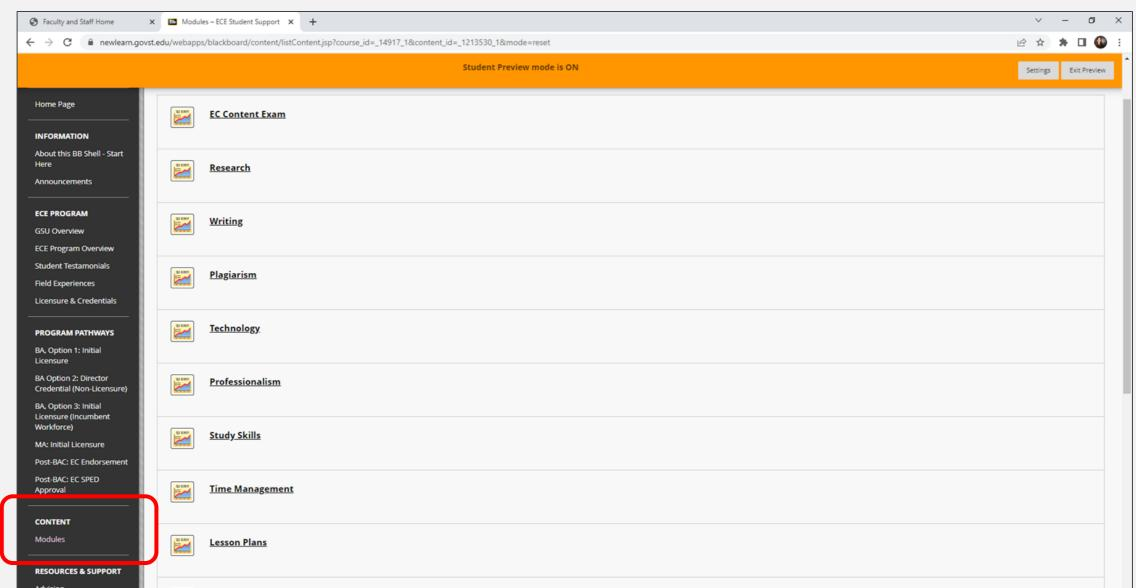




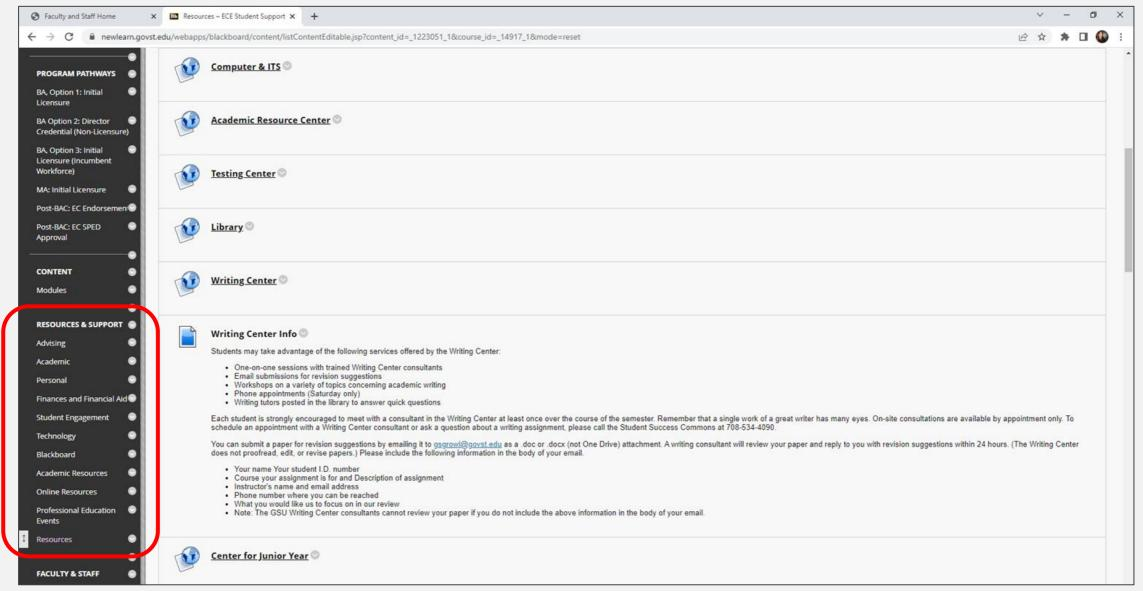












UNIVERSITY RESOURCES



	Resource	Location	Contact	Links
	GSU			Governors State University
Info				<u>Facebook</u>
<u> =</u>	GSU Social Media			<u>Twitter</u>
				<u>Instagram</u>
GSU	GSU News			GSU Newsroom
ြ	Academic Calendar			GSU Academic Calendar
	Campus Maps			GSU Campus Maps
	Odifipus Maps			GSU Maps and Directions
	1			
	Danassina			
	Resource	Location	Contact	Links
ion	Office of the Registrar	C1300, M-F 8:30am-5:00pm	708-534-4500 regoffice@govst.edu	GSU Registrar's Office
tration		C1300, M-F	708-534-4500	
istration	Office of the Registrar	C1300, M-F 8:30am-5:00pm	708-534-4500 regoffice@govst.edu Jason Vignone	GSU Registrar's Office
egistration	Office of the Registrar Graduate Admissions Course Catalog	C1300, M-F 8:30am-5:00pm	708-534-4500 regoffice@govst.edu Jason Vignone	GSU Registrar's Office GSU Graduate Studies GSU Course Catalog
Registration	Office of the Registrar Graduate Admissions	C1300, M-F 8:30am-5:00pm C3302	708-534-4500 regoffice@govst.edu Jason Vignone jvignone@govst.edu	GSU Registrar's Office GSU Graduate Studies
Registration	Office of the Registrar Graduate Admissions Course Catalog	C1300, M-F 8:30am-5:00pm C3302 D1423, M-F	708-534-4500 regoffice@govst.edu Jason Vignone jvignone@govst.edu 708-534-4480	GSU Registrar's Office GSU Graduate Studies GSU Course Catalog

Student Accounts

Resource	Location	Contact	Links
MyGSU			MyGSU Sign In
Blackboard			Blackboard Learn Sign In
Via / Watermark			Watermark Sign In
MyONECARD			myONECARD Sign In
GSU Star			GSU Star
Jaguar Connection,			The GSU Jaguar Connection
Student Clubs / Event			THE GOO Jaguar Connection



Early Childhood Program

Resource	Location	Contact	Links
Early Childhood	G Building	College of Education and Human	
Education (ECE)	2 nd Floor	Development	Early Childhood Education Program
Program			
ECE Program	G236	Dr. Katy E. Hisrich	Dr. Katy E. Hisrich
Coordinator		khisrich@govst.edu	DI. Naty E. HISHCH
EC Faculty	G236	Dr. Amy Kelly	Dr. Amy Kelly
EC racuity		akelly4@govst.edu	DI. Alliy Kelly
EC Faculty	G243	Dr. Candace Smith	Dr. Candace Smith
EC racuity		Csmith49@govst.edu	DI. Candace Simili
EC Faculty	G216	Dr. David Sandrick	Dr. David Sandrick
LCTacuity		dsandrick@govst.edu	DI. David Salidiick
EC Faculty	FDC	Evie Plofsky	Evie Plofsky
Loracuity		eplofsky@govst.edu	LVIETIOISKY
ED Faculty	FDC	Kristin Siville	Kristin Siville
ED Faculty		ksiville@govst.edu	Kristiii Siville
Family Development	FDC	708-235-7300	Family Development Center
Center			ranniy bevelopment center
Academic Advising -	C3388	Eileen Lally	Eileen Lally; Undergraduate Academic
undergrad		elally@govst.edu	Advising
Academic Advising -	G378	Carla Johnson	Carla Johnson; Graduate Academic
graduate		cjohnson@govst.edu	Advising

us	>
Q	et
am	af
ပိ	S

Resource	Location	Contact	Links
Campus Emergency		708-534-4900 regoffice@govst.edu	GSU Emergency Management
Campus Information			GSU Campus Information
Campus Safety	C1375		GSU Campus Safety
Campus Police Escort	C1375	708-534-4900	GSU Police Escort



D _	Resource	Location	Contact	Links
ion and nent – ation iip	College of Education and Human Development	G256 M-F 9:00am-5:00pm	708-534-4050 coe@govst.edu Dean, Dr. Shannon Dermer	College of Education and Human Development
ucation lopmer Educati	Division of Education and Leadership			Division of Education and Leadership
of Edi Deve n of I Leac	Chair, Division of Education and Leadership	G211	Dr. Marlon Cummings mcummings@govst.edu	Dr. Marlon Cummings
College o Human Division and	Sr. Director of Educator Prep, Accreditation, and Licensure	G228	Dr. Amy Vujaklija avujaklija@govst.edu	Dr. Amy Vujaklija
S ∓ -	Coordinator, Field Experiences	G222	Andrea DalPolo adalpolo@govst.edu	Andrea DalPolo

	Resource	Location	Contact	Links
Education Clubs	Student Education Association (SEA) Kappa Delta Pi, Honor	G226	Dr. Katy Hisrich khisrich@govst.edu	Student Education Association Kappa Delta Pi
	Society in Education			



	Resource	Location	Contact	Links
ıputer vices	Computer Lab (the Cube)	Second floor, D Building M-F: 8:30am-10:30pm Sat: 9am-5pm Sun: 12pm-5pm		The Cube
Computer	Tech Support/GSU Helpdesk	M-F: 8:30am-10:30pm Sat: 9am-5pm Sun: 12pm-5pm	708-534-4357 (HELP) help@govst.edu	GSU Helpdesk Includes Blackboard support, password reset info, and tutorials.
	Blackboard and Info Technology - Student Technical Support	C3300 M-F: 9am-5pm	708-534-4115 blackboard@govst.edu	Student Technical Support

Student Affairs and Support Services

Resource	Location	Contact	Links
Academic Resource Center	B1215 M-Th: 8:30am-7:00pm F: 8:30am-5pm	708-534-4090 arc@govst.edu	Academic Resource Center
Disability Services	B1215 M-F: 8:30am – 5:00pm	708-235-3968 assd@govst.edu	Disability Services
First Generation Center	C1321 M-Tu: 9am-7pm W-F: 9am-5pm		First Generation Center
Jaguar Success Guide (additional resources)			Jaguar Success Guide
Office of International Services	GMT 168 M-F: 8:30am-5:00pm	708-235-7611 ois@govst.edu	Office of International Service
Alumni Association	D34069 Tues, Wed, and Thurs: 10:30am-4pm	708-534-7892 alumnirelations2@govst.edu	Alumni Association



Additional Student Resources

Resource	Location	Contact	Links
Writing Center	B1215	708-534-4090	Writing Center To make an appointment Writing Center Resources APA/MLA Guide
University Library	D2400 Hours vary, see <u>website</u>	708-534-4111 library@govst.edu	<u>University Library</u>
Career Services/Student Employment	C3311 M-F: 8:30am-5:00pm Wed: virtual appointments until 7pm	708-235-3974 career@govst.edu	Career Services Student Employment Resources
Counseling and Wellness Center	A1120 M-F: 8:30am – 5pm	A1120 studentcounseling@govst.edu	Counseling and Wellness Center
Health Center	A1120 M-Th: 9am-4pm F: 9am-1pm	708-235-2114	Health Center
Recreation Center	A Building Hours vary, see <u>website</u>	708-534-4941	Athletic and Recreation Center
Campus Dining	Cafeteria, D Building	708-235-7433 arena@govst.edu	Campus Dining
Bookstore (Follett)	D1493 Hours vary, see <u>website</u>	708-534-4558 governors@bkstr.com	GSU Bookstore
Center for Performing Arts	B Building	708-235-2222 tickets@govst.edu	Center for Performing Arts

UNIVERSITY RESOURCES: STUDENT RESOURCES



Student Resources: https://www.govst.edu/caes/student-resources/

Student Resources

CAES Home

QM at GSU

Faculty Resources
Instructional Continuity Planning

Student Resources

Assessment Resources

CAES News and Events

Scholarship Activities

Online Courses

Certificate Program

CAES FAQs

CAES Contact Us



Online Courses can be quite different from courses taken in a traditional onground classroom. Sometimes students are surprised to learn they were really unprepared for the online environment. Due to COVID-19, we are adding additional resources to help support your needs. forums, submit assignments, take online tests, and more.



Online Course Readiness

The Online Course Readiness page will help you determine if online courses are right for you, how to succeed in an online environment, how to login to Blackboard, how to enter and navigate course, and information regarding the Blackboard Student Orientation course.



Privacy Policy

Privacy Policy was created to protect the users privacy. Please view the online educational tools and link to their sites

Privacy Policy page.



Academic Support

Academic support resources available to students at GSU.

format. Please view the materials that are available to help with the transition.



Technology Requirements

The Technology Requirements page will show students what technology is required for Blackboard. You should be able to use all of the main features in Blackboard, but certain features may require you to enable plug-ins or update its version.



Accessibility

Online educational tools should be accessible to users of all abilities. Please view the tools and link to their sites

Accessibility page.



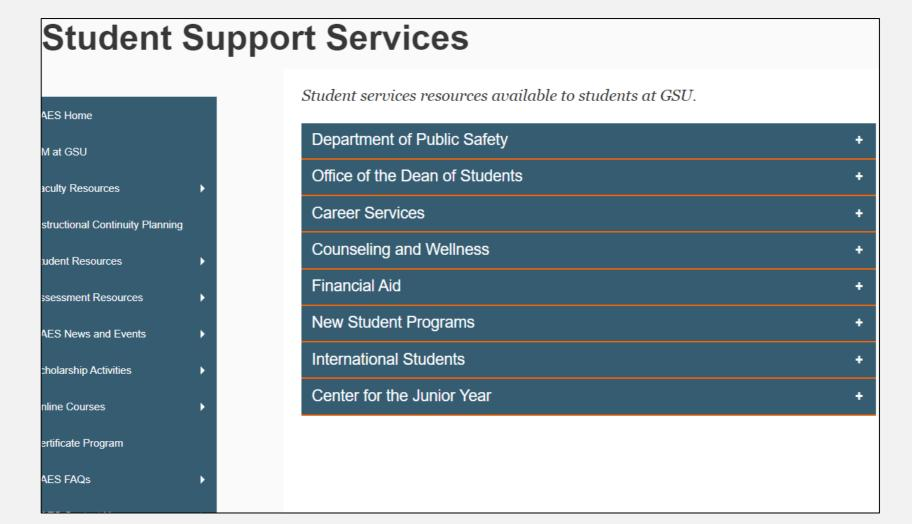
Support Services

Student services resources available to students at GSU.

UNIVERSITY RESOURCES: STUDENT SUPPORT RESOURCES



Student Support Resources: https://www.govst.edu/caes/student-resources/student-support-services/



UNIVERSITY RESOURCES: ACADEMIC SUPPORT RESOURCES

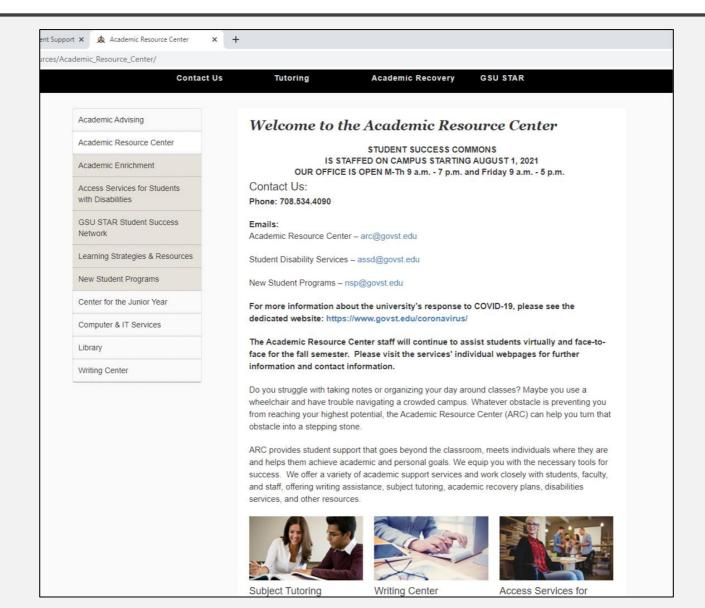


Academic Support Resources: https://www.govst.edu/caes/student-resources/student-campus-resources/



UNIVERSITY RESOURCES: ACADEMIC RESOURCE CENTER





C.C.O.S.